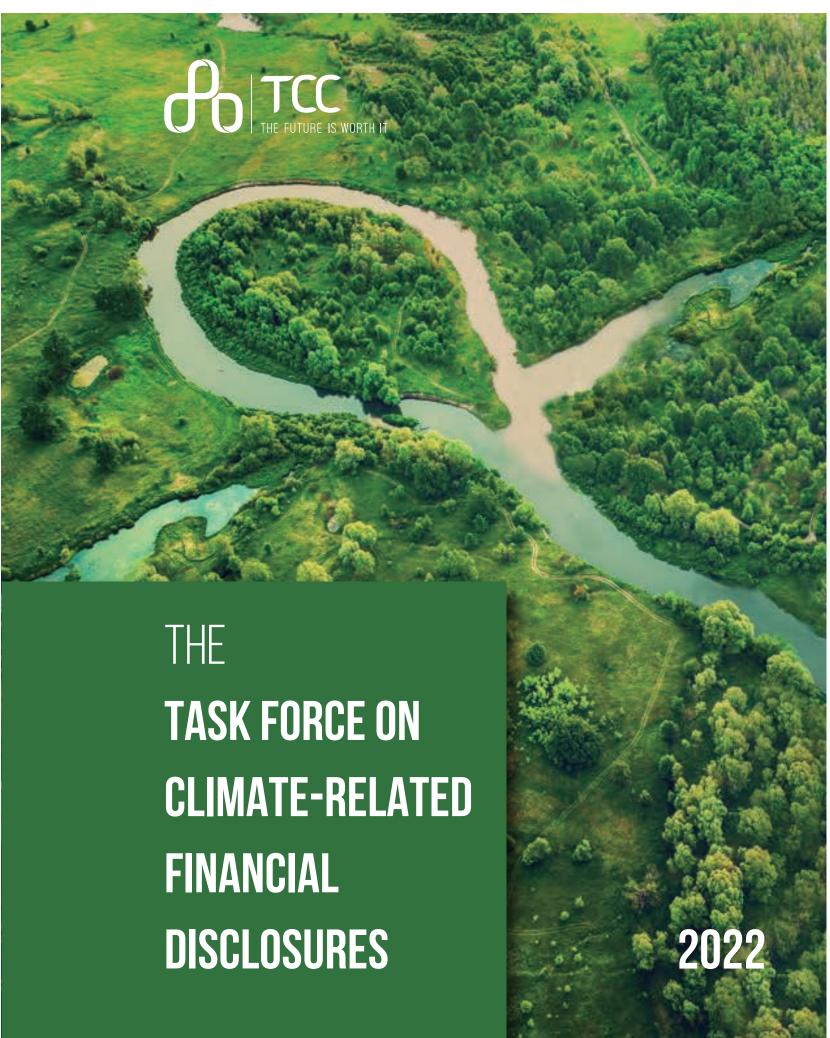




No.113, Sec.2, Zhongshan N. Rd., Zhongshan Dist., Taipei City 104-48 http://www.taiwancement.com

This publication uses environmentally friendly soybean ink printing, and Forest Stewardship Council certified Paper. ites you to take care of the Earth togethe



/ 2022 TCC / THE TASK FORCE ON CLIMATE-RELATED FINANCIAL DISCLOSURES

Message from the Chairman 01 Comprehensive Commitment to Climate 02 TCC's Climate Chronicles 03 Speeding up Net-Zero Transformation 04 Task Force on Climate Related Financial Disclosures (I) Climate 1-Governance and Management's Governance 2-Results of Oversight on Climate (II) Risks and 1-Climate Risks & Opportunities Id Opportunities 2-Climate Scenario Analysis (III) Climate Actions 1-Low-carbon circulation 2-Natural Disaster Adaptation 3-Supply Chain Mutual Benefit 4-Low-Carbon Products 5-R&D Innovation 6-Development of New Energy Bu (IV) Indicators and 1-Greenhouse Gas Emissions Indi Objectives 2-Other Climate-related Key Indica 05 Moving Toward Net-Zero Future

Appendix (1) Reference Sources (2) TCC Sustainability and Climate Related Policies, Reports and Publications (3) TCFD Disclosure Comparison Table (4) Cross-Industry Climate-Related Indicators (5) Editorial Team (6) Conformity Statement

TABLE OF CONTENTS

-	
-	
siness	
icators and Targets	47
ators	
	53

24

	01
	05
	06
	07
S	10
Structure and Responsibilities	10
-Related Issues	
dentification and Assessment	14



"Carbon, the Genie from Nature's Magical Lamp"

Carbon is the basis of how humans need to re-understand our world.

In the prehistoric ages, mythology was the first way human beings started to explain the world.

When humans were still in an innocent state of scientific ignorance, Nature already had many violent storms of winds, snow, thunder and lightning that far exceeded human scale. Mankind relied on myths, prophecies, and superstitions to settle down to live, to cope and to develop, so as not to be frightened by these enormous, powerful forces of Nature.

With the gradual development of civilization, the world slowly ushered in various stages of enlightenment. Human rationality gradually opened up. But mankind was still constantly searching for what the best state of the world should be. From the philosophers of ancient Greece, Newton, Galileo, Leibniz and Adam Smith in the Enlightenment Age, to Einstein's theory of relativity E=MC2 used to explain the universe, many phenomena in this world could basically be explained by mathematics, formulas and logic. Human beings used scientific knowledge to observe, to structure, and to reveal the essence of Earth and ourselves.

When human beings rapidly expanded civilization, it also rapidly caused drastic changes in the entire natural environment. This was especially true after the Industrial Revolution which essentially based development on carbon as our main energy source. This was demonstrated by the speed at which extreme weather events and the speed at which species disappeared, which normally would have taken tens of millions of years of natural evolution. Through technological advances, we have accelerated these changes in a mere 100 years.

In our world, carbon has always been the most important foundation of life. It is also the source of rapid changes in the ecological environment today. It is the fourth most abundant element in the universe and the basic building block for almost all life forms on the Earth. Human beings can even use carbon to date the geological and paleontological history of tens of millions of years ago. Through this, we were able to conclude that the carbon footprint of human beings over the past one hundred years had increased exponentially. The process of extracting hydrocarbons that were originally sealed in Nature and converting carbon into energy through combustion is the largest contributor to climate disaster today.

Unlike many other things today, carbon has not been domesticated by humans. It has no borders, no constraints, turns into hot air, and stirs up the sea that cannot be cooled. It is creating innumerable occurrences of natural disasters.

In the past, human beings shaped the explanation of the world through mythology, but now through science,

keyword is carbon.

"Carbon governance is an urgent task for all human beings to undertake."

Indeed, the Carbon Genie has been released from Nature's magic lamp. In the process of the development of human civilization, the Carbon Genie granted our wishes, and even allowed modern society to live a life of excessive waste of natural resources. But now, the power of the Genie has become so ubiquitous, that it has reached the point where it is squeezing our existence. We must use our final wish to put the Carbon Genie back into Nature's Lamp.

Only by relying on the industrial system, and on the limited ability of all companies, can we concentrate on using our technology and change our way of life to help the world to domesticate the Carbon Genie as much as possible. The problem is that at the same time, in other corners of the world, there is much political wrestling or man-made inertia, which still keeps releasing new Carbon Genies.

What is more important for carbon reduction? To use less carbon?

Try to find methods of returning carbon to the earth? Actually, the answer is both, and as fast as possible!

Message from the Chairman 01 Comprehensive Commitment to Climate 02 TCC's Climate Chronicles 03 Speeding up Net-Zero Transformation 04 Task Force on Climate Related Financial Disclosures 05 Moving Toward Net-Zero Future 06 Appendix

human beings must understand our planet and the need to stabilize and rectify the world. The

Carbon governance and carbon domestication are already the most important elements of the governance of the Earth. I believe that every industry that intends to reduce carbon will have a question: Will the work of the corporate world in the next 30 years only be as absurd and futile as Sisyphus, who, according to Greek mythology, kept pushing stones uphill, while the rock would always roll back down due to his powerlessness, forcing him to begin all over again?

Even now, I believe that people, companies, countries and the European Union that govern the Earth can play a role like Atlas: to squarely shoulder the responsibility of the Earth because it is clearly our responsibility to human society.

How difficult it will be to carry the earth on our shoulders? Human beings don't have Atlas to help us. We must be our own Atlas! We, the eight billion people on Earth, must carry the weight of the world on our own backs for the sake of the future.

Counting down from now, we are in a race against time to reach the 2050 net-zero carbon emission limit agreed to in the Paris Agreement. In the past 30 years, we have not moved forward very much, as there are still many dominant negative forces.

Let us use the next 30 years to extend life of Earth for another 4.6 billion years! Today, human beings are faced with the undomesticated carbon, which is causing extreme environmental disasters. In addition, the world has experienced three years of epidemics, and economic activities are slowly recovering. There is also unprovoked war. As long as a war lasts for one day, it is equivalent to a country's carbon emissions for one year. How much effort is needed to reverse that?

In particular, industries around the world are still transitioning from their past carbon-based business models, and the development of renewable energies is just beginning. We are at a stage where it is necessary to continue to invest much time and resources. This requires global cooperation and careful coordination.

So, how do we change to a productive economy that will satisfy global needs for economic growth without greenhouse gas emissions? It's the multi-trillion dollar question. Building a system of low-carbon energy and economy is a major infrastructure problem. The challenge is no longer to simply understand or be persuaded by science and facts. The challenge is to inspire action and face sacrifices. It will require commitment, dedication, compassion, and empathy for others. We have to find a way to care about future generations, and the millions of people who are already personally affected.

"This is a race against time."

Companies are conducting a comprehensive report and calculation of carbon footprints, and reducing carbon emissions through alternative raw materials and renewable energy. Is it enough? At the same time, the International Conservation Association states that one species goes extinct every minute on Earth. Statistics from the International Energy Agency also indicate that the world will reduce carbon emissions by 550 million tons through renewable energy in 2022. At the same time, a war that has lasted for a year may directly and indirectly cause more than 100 million tons of carbon emissions.

All these international organizations and corporations, working hard for the environment, deserve to have a 30-year period of no wars and dedicated cooperation, so that they can reduce carbon emissions undisturbed.

The situation of enterprises and organizations engaged in carbon reduction work all over the world is similar, and it is bound to be difficult. It is like sailing in the vast ocean, without front, back, left, right or any previous experience, and no directional indicators. Our only direction is to look up to the North Star that guides us. It must be in the heart of every one of us to care for each other.

The legendary Holy Grail has never been lost. When the world gives us a moment of calm, we will be closer to the possibility and hope of a Holy Grail that carries eternal life energy, enough to heal the environment of Earth.

Our mission is to ensure that future generations can have a good standard of living, and that their natural environment is not being jeopardized.

In conclusion, we must put the Carbon Genie back into the Lamp. The implementation of a CBAM cross-border greenhouse tax can contribute to reducing global greenhouse emissions, by leveling the playing field in global trade, promoting clean energy, and holding polluters accountable.

TCC Chairman

2022 TCC | THE TASK FORCE ON CLIMATE-RELATED FINANCIAL DISCLOSURES





01 Comprehensive Commitment to Climate

Climate change is an issue that all human beings need to face together. The Global Risks Report issued by the World Economic Forum (WEF) indicates that climate action failure has been ranked as the number one¹⁻² risk among the top ten long-term risks for two consecutive years. This means that corporations must take faster action in tuning their response to climate changes to effectively address the imminent challenges. As a member of the global industrial community, TCC has clearly declared that it will achieve delivery of carbon neutral concrete in 2050. Driven by the three core businesses, i.e., low-carbon building materials, resource recycling and green energy, and guided by Science Based Targets (SBT), TCC conducts seven carbon reduction strategies, including equipment and process enhancements, power generation by waste heat recovery, alternative raw materials, alternative fuel, renewable energy, energy storage, power cells and charging service, carbon negative technologies of carbon capture and carbon sink. TCC is devoted to reducing emissions of carbon dioxide and enhancing energy efficiency.

In response to the high uncertainty of climate change, TCC re-identified major climate risks and opportunities in 2022, and refined the climate scenario analysis of carbon price, emission control, and extreme climate events. TCC not only updated the financial impact due to carbon price and emission control with the latest scenario data published by the international reports of science and technology. but also assessed the risks of each operational plant brought by flood, drought, typhoon, and high temperature to monitor the climate change and market dynamics in the

external environment and consider the overall operational strategy planning more comprehensively.

On the other hand, TCC focused on the new energy business. We have learned that pollution and greenhouse gas emissions generated by human in the process of energy generation and utilization lead to extreme climate change. which results in threats to human survival, the death of massive creatures, and the ecological damage. If human beings want to develop their civilization sustainably, they must create various methods to generate renewable energy and make proper storage to use the energy more effectively. Therefore, the new energy business is one of the main future directions of the TCC Group.

Facing extreme climate, TCC works hard to construct future development. We respond to Nature with practical actions. Based on the concept of serving for life, we comply with the corporation's sustainable living principles which are closely connected with life, and look forward to sharing co-prosperity and mutual benefit with the society. For climate issues, TCC continues its communication and interaction with associations. For example, TCC participates in the Global Cement and Concrete Association's (GCCA) discussion on the cement industry's roadmap to carbon neutral and R&D of low-carbon products. It also communicates with public sector regarding the applicable laws and regulations. In response to global trends, TCC proactively participates in initiatives concerning biodiversity, which is closely related to the climate change, and speaks out on the biodiversity issue together with industry peers.

GCCA Included Application of TCC's Energy Storage Cabinet Introducing TCC's Carbon Reduction Achievement

¢∱°

In 2022, TCC, as a member of Global Cement and Concrete Association (GCCA), participated in over 36 seminars and video conferences, engaged in discussions and amendments to 2050 roadmap for the cement industry, and drew up the guidelines for SBT cement 1.5°C net-zero emissions roadmap. In the report of "2050 Net Zero Roadmap - One Year On" issued by GCCA recently, TCC's self-formulated Ultra-High Performance Concrete (UHPC) was disclosed as a practical example of low-carbon transformation for carbon reduction.

Expanding Application Fields of UHPC Low-Carbon Products

Communication with National Fire Agency Regarding Regulations for Energy Storage Cabinets

TCC formulated UHPC, a sustainable low-carbon building material. The low-carbon and fireproof energy storage cabinet made of UHPC has passed the CNS 12514-1/-8 two-hour fireproof certification. TCC took the initiative to communicate with the National Fire Agency to amend the guidelines for outdoor energy storage firefighting. It also collaborated with fire stations to conduct fire drills for energy system and established an industrial (Standard Operating Procedures, SOP) textbook for fire emergency. Additionally, TCC promoted the regulations for installation of indoor energy storage system with industrial and academic peers to expand the application fields of energy storage cabinets.





First Manufacturing Company Participating in TNFD Pilot Program in Taiwan

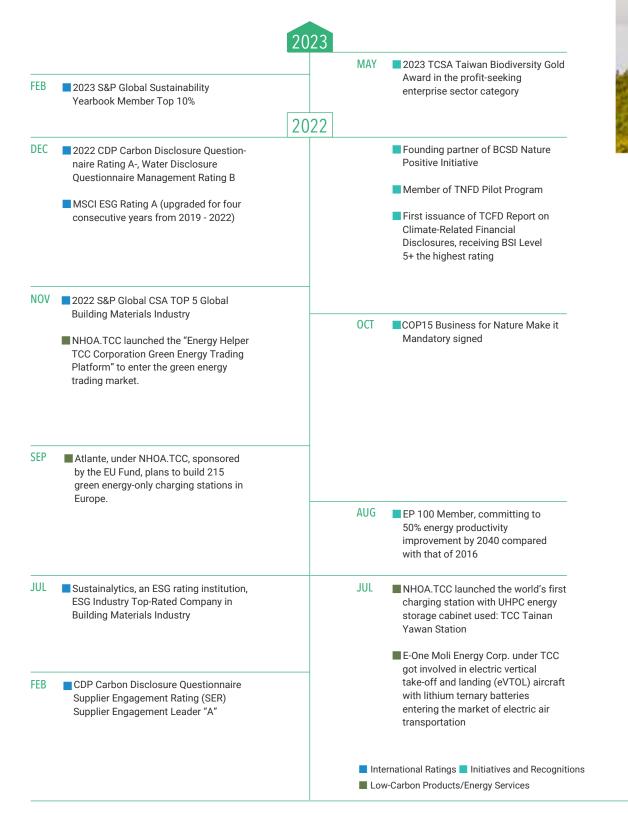


Commitment to Co-Prosperity and Mutual Benefit with Nature

In 2022, TCC participated in the Taskforce on Nature-related Financial Disclosures (TNFD) Pilot Program of the United Nations. TCC is first manufacturing company to join this plan in Taiwan. During the period of COP15, in response to nature conservation, TCC signed the Business for Nature and joined the Taiwan Nature Positive Initiative. committing to more proactive actions for nature and biodiversity conservation

Message from the Chairman 01 Comprehensive Commitment to Climate 02 TCC's Climate Chronicles 03 Speeding up Net-Zero Transformation 04 Task Force on Climate Related Financial Disclosures 05 Moving Toward Net-Zero Future 06 Appendix

02 TCC's Climate Chronicles/Key Performance

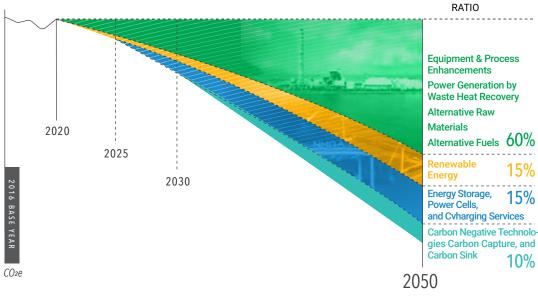




03 Speeding up Net-Zero Transformation

TCC's 2050 Net-Zero Transformation Roadmap

Since TCC announced the Group's seven carbon reduction strategies in 2021, it has structured the transformation roadmap from a quantitative viewpoint and traced it with AI carbon management platform to continue monitoring the implementation of carbon reduction and provide optimized action. TCC has incorporated multi-dimensional resources to move forward to the net-zero target by 2050.





Note: Energy storage regulating grids can reduce the load of coal-fired power plant units and use diesel generators; extend equipment service life; and reduce overall carbon emissions. According to ENERGIES, take the scenario of Italy for 2030 for example, when the annual power supply from energy storage system reaches 10.000 GWh, the carbon footprints of electricity will be reduced by 53%.





15%

10%

TCC's Carbon Reduction Strategies

TCC promoted the sustainability blueprint for its three core businesses, i.e., low-carbon building materials, resource recycling, and green energy, and set seven carbon reduction strategies according to the Science Based Targets (SBT). In response to the climate risks and opportunities faced in the process of carbon reduction, TCC developed six climate actions (please refer to 2 Climate Actions for more information) and continued managing relevant indicators and non-financial performance indicators to mitigate potential impacts on operations and finance.



Equipment and Process Enhancements | As the first EP100 member among Taiwan's large manufacturing enterprises, TCC commits to a 50% energy productivity improvement by 2040 compared with that of 2016. TCC will continue to optimize its production process to improve energy use efficiency and reduce greenhouse das emissions.

Power Generation by Waste Heat Recovery | All TCC's cement plants are equipped with power generation by waste heat recovery systems. To improve power generation efficiency and put SBT scientific carbon reduction plan into practice, TCC planned to invest in equipment modification, increasing the portion of power generated by waste heat recovery systems and reducing externally purchased electricity by 20-30%.

Alternative Raw Materials | Introducing an international class Co-processing, TCC forms the ecosphere of circular economy with companies like semiconductor fabs, steel factories, water treatment facilities, and public work companies. Exploiting its core advantages, TCC assists these companies to treat industrial wastes, turning wastes to resources, and reusing them as alternative raw materials for cement production to reduce carbon emissions. Ratio of alternative raw materials for cement increased to 23% in 2022.

Alternative Fuels | TCC has proactively developed alternative fuels that have a lower carbon content percentage or have heating value, including biofuel from agricultural residual materials like woodchips, waste woods, and rice husks, and Solid Recovered Fuel (SRF) from waste tires, waste textiles, and waste rubber products. They are used in the production process according to their characteristics to reduce the amount of coal used in the production process of cement. The thermal substitution rate of alternative fuel in Taiwan was 4%.

Renewable Energy | In response to greenhouse gas reduction and in accordance with SBT, TCC moves forward in both ways of self-consumption and self-development. Self-consumption includes cement plants, mines, RMC plants, and the Operation Headquarters. TCC comprehensively strengthened the roof structures and installed solar power panels to fulfill the renewable



energy installation of 10% chartered capacity. As for self-development, TCC seeks the clean sources in Taiwan, including the power generation of the combined use of solar and onshore wind energy, fishery and electricity symbiosis, geothermal and ocean thermal energy conversion, all for the supply and fulfillment of companies' green power needs.

Energy Storage, Power Cells, and Charging Services | The energy storage system is the key to stabilizing green energy and regulating the grids in the energy transformation process. TCC developed the green energy, charging, and energy storage integrated charging products, and strengthened the Energy Management System(EMS), regulating the grids with energy

storage to lower the load of coal-fired units and the use of diesel generators. This may extend the equipment's lifespan to reduce the overall carbon emissions.



Carbon-Negative Technologies - Carbon Capture and Carbon Sink | TCC has been working with ITRI since 2011 to make an upfront investment in the research of calcium-looping CO2 capture technology and the application of Haematococcus Pluvialis. With its experience in cement production, TCC has continued the carbon capture program, including planning the technology of the cement



calcining process from oxygen-enriched combustion to oxy-fuel combustion to capture CO2 and carrying out the scale-up experimental operation based on it to reduce carbon emissions in the production process. On the other hand, TCC has conducted R&D on the air-enriched combustion technology to improve carbon capture efficiency and reduce carbon and fuel at the same time. As for natural carbon sink, in addition to mine ecological restoration, TCC has also launched the "Ho-Ping Ark Ecological Program" to conduct long-term data monitoring of local soil and biodiversity.

Building All-round Low-carbon Cities with New Energies

In response to the demands for low-carbon energy, TCC proactively develops the green energy industry, investing in energy creation, energy storage, energy transmission, energy supply, and energy solution. From high-end battery cell products and charging services to development, construction, operation, and sales of green energy, TCC develops an all-round new energy business and is devoted to building a low-carbon life with new energy.

Energy Creation



Developing diverse renewable energy TCC has invested in diverse renewable energy such as solar power, wind power, fishery and electricity symbiosis project, geothermal and ocean thermal energy conversion. TCC has developed the grid-connected power generation since 2018. TCC focuses currently on the development of solar power. It established Taiwan's first wind-solar hybrid plant in 2019 and Taiwan's first fishery and electricity symbiosis project site that was fully connected to the grid in Chiayi in October 2022, and TCC's Vakangan geothermal energy conversion project site in Taitung is under construction. For the development of renewable energy, TCC Group shall endeavor to explore diverse possibilities, and invest in the development of Taiwan's unique marine energy.



Investing in smart energy storage business In 2021, TCC acquired a European energy storage company and renamed it as NHOA. Combining European experience, NHOA.TCC provides a range of serves, from green energy, energy storage equipment, energy management systems (EMS), charging solutions, to integrated services for smart microgrids. It is proactively seeking solutions for the intermittency of renewable energy to make its application more stable and effective in Taiwan.

Energy Transmission



Developing high-power cells TCC focuses on the development of high-power cells. Its battery cell products concentrate on the high-power demand. Its application covers emerging markets of air vehicles, high-end electric supercars, racing motorcycles, and micro-vehicles. It provides lithium batteries with safety and high power output in specific markets.

Energy Supply



Low-carbon lifestyle with energy storage integrated charging products CC has expanded into the electric vehicle charging markets in Taiwan, Europe, and America, providing DC compound charging stations that are integrated with energy storage or green energy. The supply of mains electricity, green energy, and charging services is regulated via the energy management system (EMS), which allows TCC to develop low-carbon charging solutions.

Energy Solution



Energy Helper TCC Corporation launched the "Green Energy Trading Platform" in November 2022 to establish one-stop energy management services. It is combined with TCC's diversified types of renewable energy and provides priority access to renewable energy for small and medium-sized enterprises and electricity users with small demands in Taiwan.

Supporting enterprise to obtain green energy



04 Task Force on Climate Related Financial Disclosures

(4.1) Climate Governance

4.1.1_Governance and Management's Structure and Responsibility

4.1.1.1_Board of Directors' Climate Governance Structure

The Board of Directors is TCC's highest decision-making body for climate issues, providing instructions and oversight regarding the status of the Company' s response to climate risks. In 2018, TCC's Board of Directors established the Corporate Sustainable Development Committee, which is responsible for approval and oversight regarding the promotion of TCC's sustainable development, including climate governance and low carbon issues. It shall hold meetings at least twice a year and report to the Board of Directors. Through the contents reported by the Corporate Sustainable Development Committee, the Board of Directors is able to confirm the Company's sustainable development and ESG management measures, monitor and track the implementation of TCC's sustainable development and the achievement of performance targets. In 2022, in order to further incorporate the Group's resources to promote the sustainability project effectively, TCC established the Office of Responsibility and Sustainability, which is responsible for cross-department communication and negotiation and provides suggestions for improvement.

In order to strengthen risk management, TCC's Board of Directors resolved in May 2020 to establish a "Risk Management Executive Committee" with the President as the highest management level responsible for climate related issues. The Risk Management Executive Committee identifies and manages corporate operational risks, including emerging physical and transition risk brought by climate change, and guides the planning of relevant responding measures. The Risk Manage ment Executive Committee shall, at least once a year, report to the Board of Directors regarding the implementation and risk control. The Committee also monitors and traces the management's implementation of risk management. In 2023, TCC established the climate-related key performance indicators and targets, which were approved by the Board of Directors. The Risk Management Executive Committee will regularly report the status of achievement to the Board of Directors in the future.

Attendance of members of the Board of Directors and functional committees: 100% attendance in 2022. (including attendance by proxy) Climate-related courses taken by the Board of Directors: 86.5 hours of courses related to climate governance and sustainable development in 2022.

4.1.1.2_Management' s Climate Issue Management Structure

Under the Corporate Sustainable Development Committee of TCC's Board of Directors, the Corporate Sustainable Development Working Group consists of functional task forces, including "Corporate Integrity and Risk Management," "Eco-Manufacturing," "Sustainable Environment and Products," "Employee Care," and "Social Care." In response to the international trends, additional task forces were established for "Financial TCFD," "Information Security," and "Sustainable Supply Chain." The task forces are composed of first-level executives and senior staff from each relevant department and responsible for relevant businesses according to the functions of each department. The Corporate Sustainable Development Working Group monitors the implementation and future planning of climate issues and other sustainability aspects every year through meetings and written communication. It also optimizes strategies and puts them into practice. All of these will be reported to the Corporate Sustainable Development Committee by the Chief of Sustainability. Under the Risk Management Executive Committee, a Risk Management Working Group is set up, with first-level executives from relevant departments as representatives, to identify risks in the seven major aspects of operations, finance, legal compliance, human resources, national security, information security, and ESG according to the functions of each department. They also discuss and formulate strategies by written communication every year, and implement them into practice. All of these will be reported to the Corporate Sustainable Development Committee by the first-level executives of each department.

4.1.1.2.1_Climate Governance and Management Structure



4.1.1.2.2_Meeting Frequency and Roles in Climate Issues of Each Unit Under Climate Governance Structure

Unit	Convener	Other Members	Meeting Times in 2022	Roles in Climate Issues
Board of Directors	Chairman An-Ping Chang	Composed of 14 members, 9 members are juristic person Director representatives, and the other 5 members are Independent Directors.	8 Times	TCC's highest decision-making unit monitoring climate change-related issues.
Corporate Sustainable Development Committee	Chairman An-Ping Chang	Composed of 2 members, Independent Director Victor Wang and President Roman Cheng.	2 Times	Oversee a series of sustainable development strategies and implementation plans drawn up under the Company's climate commitment, and approve the relevant targets and goals proposed by the executive team of the Sustainability Management Committee, track their implementation and review their effectiveness.



Unit	Convener	Other Members	Meeting Times in 2022	Roles in Climate Issues
Risk Management Executive Committee	Independent Director Sherry S. L. Lin	Composed of 2 members, Independent Director Victor Wang and Independent Director Lynette Ling-Tai Chou	1 Time	Identify and manage of the Company's climate risk controls and improvement mechanisms. Receive climate risk issues reported by the manager of each department in working groups, including identification of climate risks and opportunities, examination of climate risk control strategies, climate scenario analysis, and the establishment and achievement of climate-related key performance indicators and targets.
Corporate Sustainable Development Working Group	Chief of Sustainability	First-level executives from 11 departments, including Engineering Department, Human Resources Department, Business Department, Business Department, Materials Department, Materials Department, Low- Carbon R&D Center, Legal Office, Internal Audit Office, Board Secretary Office, and Sustainability Office.	17 times	Responsible for the implementation of sustainability-related projects.
Risk Management Working Group	Chief Financial Officer	First-level executives from 10 departments, including the Sustainability Office, Finance Department, Engineering Department, Legal Office, Business Department, Low- Carbon R&D Center, Information Security Management Committee, Human Resources Department, Materials Department, and Board Secretary Office.	1 time	Responsible for assessment and analysis of climate-related risks and opportunities, as well as the implementation of climate-related strategies and actions.

4.1.2_Results of Oversight on Climate-Related Issues

TCC also takes concrete actions to implement of sustainable development and climate change adaptation. The Board of Directors reports annually on risk management and corporate sustainable development through the Risk Management Executive Committee and the Corporate Sustainable Development Committee to monitor and track the implementation of climate risk management and the achievement of performance targets

The Corporate Sustainable Development Committee formulated the execution strategies and targets in accordance with the Sustainable Development Pathway of the Financial Supervisory Commission (FSC) in 2022. Also, the Committee defined the scope, timetable, and targets of greenhouse gas inventory for the TCC Group, which were submitted to the Board of Directors for presentation and adoption. In order to further implement the Risk Management Executive Committee's oversight over the Company's climate risks and opportunities, TCC submitted the establishment of climate-related performance indicators and targets to the Board of Directors in 2023. The achievement of each indicator and target will be reported to the Board of Directors on a regular basis in the future.

4.1.2.1_Oversight and Results of Implementation Regarding Climate Issues of Each Unit Under Climate Governance Structure

Board of Directors' Oversight Over Sustainability and Promotion Results of Climate Change Project

- Sustainable development pathway of FSC: The scope and schedule of GHG inventory for TCC and our 147 Subsidiaries
- Scientific carbon reduction and management: Renew SBT in 2024 and promote internal carbon trading
- Low-carbon and green products: TCC's cement has obtained the carbon reduction label from EPA. Furthermore, we are planning to apply for carbon labeling for our main concrete products, develop UHPC, and develop UHPC energy storage containers.

Contents of the 2022 Review Meeting of the Committees

Corporate Sustainable Development Committee

- Promotion of sustainability projects from 2021 to 2022.
- The scope and schedule of GHG inventory for TCC Group.

Risk Management Working Group

• Annual update of the Company's seven major risk

Results of implementation by the Working Group in 2022

Corporate Sustainable Development Working Group

- Carbon emissions intensity of cement plants reduced by 5.40%, 0.8033 metric tons of CO₂e per metric tons of cementitious materials (base year 2016, scope 1 and 2).
- Water usage intensity of cement plants reduced by 38.54%, 0.00029 million liters per metric tons of cementitious materials.
- Carbon emissions intensity of RMC plants reduced by 8.88%, 8,346.6292 metric tons of CO₂e per metric tons (base year 2020, scope 1 and 2).
- The cement plants joined EP100, and its energy productivity increased by 59.6%.
- The benefit from power generated from waste heat of cement pants increased by 45.48% (compared with 2018).

As for each climate-related issue, TCC engages in cross-department communication and negotiation on a regular basis. The participating departments include Engineering Department, Finance Department, Business Department, Materials Department, Low-Carbon R&D Center, Human Resources Department, cement plants, and RMC plants. Meetings are held at least biweekly or monthly to trace the implementation

- Sustainable initiatives: TCC is the first large-scale manufacturing company in Taiwan to become a member of the EP100 initiative. Since March 2022, we have initiated the operation of next-generation charging stations and simultaneously launched the EARTH HELPER initiative.
- Sustainable trends assessment: Follow international trends to plan for TCC's future, such as EV100+ initiatives and TNFD structure.

aspect identification matrices.

- Risk control report by each functional unit, including the following climate risk issues:
- · Report on carbon pricing and alternative raw materials and fuel price changing risk
- Report on water resources risk management of RMC plants

- Self-consumption ratio of renewable energy generated by itself increased by 10% (base year 2021)
- Cement alternative resources recycled per metric ton reached 24.27%, with a total of 135,573 metric tons of carbon reduced.
- Assisted the industry in the treatment of nearly 1.101 million metric tons of waste, which is equivalent to 5.3% of total industrial waste in Taiwan
- Installed capacity: Taiwan 656.1MWh, Global >1GWh (cumulatively as of 2023)

Risk Management Working Group

 Annual update of risk identification matrix for seven major aspects: operations, finance, national security, legal compliance, ESG, personnel and information security.

of emission reduction actions and climate strategies. In order to have a timely grasp of progress on climate issues, the Chairman held irregular meetings with the president and vice presidents of functional units to monitor the climate issues.

Meeting Name	Participating Departments	Discussion Items	Major resolutions in 2022	Meeting Frequency
Interdepart- mental Monthly Meeting	Senior executives of Engineering, Finance, Business, Human Resources Departments, cement plants, and RMC plants	Market operations, monthly profit and loss, material procurement, alternative raw materials and fuel use, carbon emission status	 An internal management target for carbon emissions intensity of each cement plant was established in 2023 and included as part of each plant's quarterly bonus evaluation items An internal management target for alternative fuel indicators of each cement plant was established in 2023 and included as one of the senior plant managers' bonus evaluation items 	Times / Month
Biweekly Meeting on Environ- mental Protection	Engineering Department, Low-Carbon R&D Center, Finance Department, Mainland China Cement Plant, Suao Plant, and Hoping Plant	 Survey on the types, sources and quantities of alternative raw materials and fuel, setting of disposal price mechanism, use of alternative materials and fuel, and construction of waste disposal projects Ultra-High Performance Concrete (UHPC) Test Progress Report 	 Alternative raw materials and fuel market analysis, as well as alternative raw materials, reducing slag and calcium fluoride sludge, acceptance criteria and pricing Matters regarding the development of material ration of UHPC for 3D printing Matters regarding the design, the installation, and the materials of UHPC energy storage cabinet 	Times / 2 Weeks
SBT Meeting	Cement plant senior level and middle manag- ers, Engineering Department managers, Low-Carbon R&D Center managers	 Cement plants carbon emission intensity tracking and analysis Cement plants carbon reduction project implementation progress tracking Tracking the use of alternative raw materials and fuel in cement plants Planning of alternative fuel intake, storage and feeding process 	 Investment in the establishment of solar power plants in TCC's Mainland China Plants Investment in the technical transformation of coolers in TCC's Mainland China Plants for capacity enhancement and consumption reduction. Investment in the establishment of waste texture shredding systems in TCC's Mainland China Plants Investment in the establishment of alternative fuel drying and transportation systems in TCC's Mainland China Plants Investment in the technical transformation of cement mills in TCC's Mainland China Plants Investment in the technical transformation of cement mills in TCC's Mainland China Plants for capacity enhancement and consumption reduction Examination and development of technological transformation of Taiwan Plants' oxygen-enriched combustion. 	Times / 2 Weeks

4.1.2.2_ESG Performance-Linked Remuneration Policies

To implement and enforce ESG, TCC continues to track the mid- and long-term goals of its sustainability strategy and the performance of various non-financial indicators, which are subsequently incorporated into the performance evaluation system tied to the remuneration of senior executives. TCC also includes the performance results of the aspects of corporate governance, green finance, social care, and sustainable environment in the personal performance evaluation of the President. The Remuneration Committee reviews the contribution to the Company's operation and the reasonableness of the remuneration before resolution by the Board of Directors. In addition, TCC also links the internal carbon reduction target achievement rate of each plant to the performance evaluation and salary incentive of each respective plant's manager. For details, please refer to 4.4.2 Carbon Reduction Targets for Each Plant Linked to the Performance-Based Remuneration System

(4.2) Risks and Opportunities

4.2.1_Climate Risks and Opportunities Identification and Assessment

In response to the rapid changes in policies and markets and the high uncertainty of climate change, TCC identifies and assesses climate risks to control and estimate possible impacts on TCC, and formulates six climate actions in response proactively. The Board of Directors is TCC's highest decision-making unit for risk management, responsible for the review and approval of TCC's risk management policies and the oversight of the risk management operation. As for the risk issues, we conduct the risk identification and analysis of seven aspects, i.e., operations, finance, national security, legal compliance, ESG, personnel, and information security, according to the scope of business. The risk of climate change has been incorporated into TCC's procedures for overall risk management. TCC assesses climate risks and opportunities based on the TCFD framework once every two years. The assessment scope covers TCC's cement business (including concrete) in Taiwan and Mainland China, considering that the carbon emissions of the TCC Group concentrate in the cement business, and that the revenue from abovementioned regions accounts for 68% of the Group's total revenue for 2022. Transformation risks, physical risks, and relevant opportunities derived from them are identified by the senior officers of each department of TCC and external consultants, based on the external changes and trends of policies/laws, markets, and climate disasters, as well as the strategic direction of internal operations.

4.2.1.1_Climate Risks and Opportunities Management Procedures



amount of each plant through the carbon reduction management platform. The Risk Management Executive Committee submits risk control reports to the

Board of Directors. | Execution Results |

Management indicators and each non-financial performance indicators of the six climate actions.

Note 1: The financial impact materiality threshold adopts five levels to indicate TCC's risk tolerance capabilities: very high, high, medium, low, and very low. The financial r costs to the average consolidated pre-tax net income over the past 3 years: >15%, 10%~15%, 5%~10%, 0.1%~5%, ≤0.190 rmined based on the impact on assets/r



Analyze the results of questionnaire, refer to the perspectives of external experts and senior officers, and identify key risks and opportunities.

| Execution Results |

16 internal assessment questionnaires were distributed. 11 key risks and 7 derivative opportunities were identified.



Response Measures and Adaptation

Link climate policies, operation production, product service, and external communication to the existing strategies related to climate mitigation and adaptation. Formulate six climate actions and implement accordingly.

| Execution Results | Six climate actions.

4.2.1.2_Short-, Mid- and Long-Term Climate-Related Risks and Opportunities

In light of global warming and the possible operational impact of extreme weather patterns, TCC incorporates the climate risks into overall risk management policies and identifies 11 key climate risks and 7 derivative opportunities in accordance with TCFD guidelines and industry-specific recommendations. In addition to the inventory of existing responsive strategies and adaptation measures, TCC also, referring to the scope and time span of the impact of risks and opportunities, incorporates them into six climate actions, namely low-carbon circulation, natural disaster adaptation, supply chain mutual benefit, low-carbon products, R&D innovation and new energy business, to expand the arrangement of transformation and strengthen the operational resilience of the company.

4.2.1.2.1_Climate Risks Matrix

4.2.1.2.2_Climate Opportunity Matrix



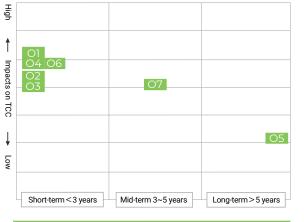
Transition Risks

- R1 Carbon trading/carbon fee/carbon tax for total carbon emissions control
- R2 Regulations and procurement of renewable energy
- R3 Decommission of the coal-fired Hoping Plant
- R4 Costs in the low-carbon technologies equipment and management
- R5 Impacts to corporate reputation
- R6 Impact on the strength of supports from financial institutions in investment, financing, and insurance
- R7 Rising prices of raw materials and energy
- R8 Breakthrough in the advanced technology of carbon capture and storage(CCS)

R11 Drought(production)

R9 Flood(production)

R10 Changes in precipitation patterns and extreme changes in climate patterns(transportation)



Opportunities

- 01 Smart low-carbon production wand waste co-processing
- 02 Involvement in the carbon trading market
- O3 Installation of new energy projects
- 04 Involvement in the electricity trading market
- 05 Application of the oxygen enriched combustion and oxy-fuel combustion technologies to carbon capture and reuse
- 06 Securing inventors' willingness for long-term investment
- 07 Exploration of the market for low-carbon products

4.2.1.3_TCC's climate actions on climate risk and opportunities

* Risk	© Opportunity		al Impact from %Risk and ©Opportunity	Climate Action
% Carbon trading/carbon fee/carbon tax for total carbon emissions control	 Involvement in the carbon trading market 	* Rising costs	◎ Increase revenue	 Low-carbon cycling New energy
Regulations and procurement of renew-able energy	Involvement in the electricity trading market	※ Capital expenditures※ Rising costs	Increase revenueReduced cost	business development
Decommission of the coal-fired Hoping Plant	Installation of new energy projects	Decrease revenueRising costs	 Increase revenue Reduced cost 	 Low-carbon cycling New energy business development
Breakthrough in the advanced technology of carbon capture and storage (CCS)	Application of the oxygen en-riched combustion and oxy-fuel combustion technologies to carbon capture and reuse	* Capital expenditures * Rising costs	Reduced cost	R&D Innovation
Costs in the low-carbon technologies, equipment and management	© Smart low-carbon production and waste co-processing	Capital expendituresRising costs	Increase revenueReduced cost	Low-carbon cycling Low-carbon
Rising prices of raw materials and energy	© Exploration of the market for low-car- bon products			Products Common good with supply chain
Impacts to corporate reputation	Securing inventors' willingness	※ Funds availablede- creased	Funds available increased	Low-carbon cycling
Impacts on the strength of supports from financial institutions in investment,	for long-term investment			Climate adaptation
financing, and insurance				Common good with supply chain
				Low Carbon Products
				R&D Innovatio
				New energy business development
% Flood (production)		* Decrease revenue		Climate
Changes in precipitation patterns and extreme changes in climate patterns (transportation)		* Rising cost		adaptation Common good with supply chain

* Risk	© Opportunity	Financia	al Impact	Climate Action
∧ nisk			from *Risk and ©Opportunity)	Climate Action
* Carbon trading/carbon fee/carbon tax for total carbon emissions control	Involvement in the carbon trading market	* Rising costs	Increase revenue	Low-carbon cycling
Regulations and procurement of renew-able energy	Involvement in the electricity trading market	※ Capital expenditures※ Rising costs	Increase revenueReduced cost	New energy business development
* Decommission of the coal-fired Hoping Plant	Installation of new energy projects	Decrease revenueRising costs	◎ Increase revenue◎ Reduced cost	 Low-carbon cycling New energy business development
※ Breakthrough in the advanced technology of carbon capture and storage (CCS)	Application of the oxygen en-riched combustion and oxy-fuel combustion technologies to carbon capture and reuse	* Capital expenditures * Rising costs	Reduced cost	R&D Innovation
*Costs in the low-carbon technologies, equipment and management	Smart low-carbon production and waste co-processing	Capital expendituresRising costs	Increase revenueReduced cost	Low-carbon cyclingLow-carbon
*Rising prices of raw materials and energy	© Exploration of the market for low-car- bon products			Products Common good with supply chain
*Impacts to corporate reputation	Securing inventors' willingness	* Funds availablede- creased	© Funds available increased	Low-carbon
Impacts on the strength of supports from financial institutions in investment,	for long-term investment			Climate adaptation
financing, and insurance				Common good with supply chain
				Low Carbon Products
				R&D Innovat
				New energy business development
% Flood (production)		* Decrease revenue		Climate
*Changes in precipitation patterns and extreme changes in climate patterns (transportation)		* Rising cost		adaptation Common good with supply chain

※ Drought (production)

Message from the Chairman 01 Comprehensive Commitment to Climate 02 TCC's Climate Chronicles 03 Speeding up Net-Zero Transformation 04 Task Force on Climate Related Financial Disclosures 05 Moving Toward Net-Zero Future 06 Appendix

4.2.2_Climate Scenario Analysis

Based on the Materials and Buildings Group in the Implementing the Recommendations of the Task Force on Climate-related Financial Disclosures, TCC conducted a scenario analysis and assessment of climate risks, namely carbon price and emission control, and extreme climate events:

4.2.2.1_Climate risk scenarios of carbon price and carbon emissions regulation

The directions of the GHG laws and regulations in the countries where TCC mainly operates in are analyzed. The financial impacts arising from the carbon price trends in three scenarios, i.e., Stated Policies Scenario (STEPS), Announced Pledges Scenario (APS), and Net-Zero Emissions by 2050 Scenario (NZE2050), are assessed.

4.2.2.2_Climate risk scenarios of extreme weather

The possible risks of respective operating plants brought by floods, droughts, typhoons, and heatwaves are taken into consideration on the basis of the geographical locations where TCC operates. The low emissions mitigation scenario (SSP1-2.6) and the extremely high impact emissions scenario (SSP5-8.5) are further selected for assessment of the financial impacts on TCC. After consolidating the results of the aforementioned scenario analysis, TCC will take the resilience strategies into considerations, and actively adjusts mitigation and adaptation plans in response.

Consolidate the assumptions regarding risk types and different scenarios mentioned:

Risk Type	Scenario Selection	Key Parameters
Transition	IEA Stated Policies Scenario (STEPS) Note 1	Hypothetical carbon prices of the locations or regions of operation in different scenarios Note 2
Greenhouse Gas Regulation	IEA Announced Pledges Scenario (APS) Note 1	Assessment Content
and Carbon Pricing Policy	IEA NZE2050 - Net Zero by 2050 Scenario	With the warming managed at 2.5°C, 1.7°C, and 1.5°C, the impacts to operation arising from emissions-related expenditures potentially incurred in 5-10 years from the corresponding carbon price trends and carbon management regulations in the operating sites are assessed respectively.
Risk Type	Scenario Selection	Key Parameters
Physical	IPCC - AR6 SSP1-2.6, SSP5-8.5 Note 3	Changes in drought duration and precipitation index arising from extreme weather.
Floods,		Assessment Content
droughts and long-term climate pattern changes		 In the scenario of the highest warming level of temperature rise, the poten- tial impacts to operation by the mid-century arising from increased costs in alternative transportation and equipment repair due to intensified droughts and increased number of typhoons brought by extreme weather are assessed.
		 In the scenario of the ideal warming mitigation or the highest warming level of temperature rise, the changes in the risks of heatwaves, floods, and droughts brought about by extreme weather are assessed.

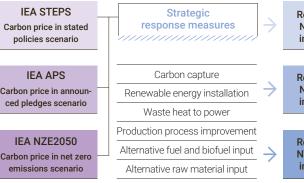
Note 1: The STEPS and APS in the World Energy Outlook (WEO) 2022 of the International Energy Agency (IEA) are cited, which respectively represent the carbon price trend and emissions reduction pathway for the global average temperature rise by approximately 2.5°C by the end of the century with the current policy formulation scenario and the specific policies and carbon emissions managed with policies enforced by governments included as well as the global average temperature rise by about 1.7°C with all the climate commitments of governments, including the Nationally Determined Contributions (NDCs) and long-term net-zero goals, fulfilled as scheduled by the end of this century.

Note 2: The references for the hypothetical prices are from World Energy Outlook 2022 and the carbon pricing options for Taiwan 2020 of the Environmental Protection Administration, Taiwan, without the preferential rate of carbon fee taken into consideration.

Note 3: The SSP1-2.6 and SSP5-8.5 scenarios in the 2021 Sixth Assessment Report of the Intergovernmental Panel on Climate Change (IPCC) are cited. SSP1-2.6 represents a scenario of low greenhouse gas emissions. In this scenario, there will be a significant reduction in the global carbon dioxide emissions, the goal of net-zero emissions to be achieved after 2050, and a global temperature rise by 1.8°C by the end of this century. SSP5-8.5 is a scenario of very high greenhouse gas emissions with the assumption of high emissions and a significant increase in coal use in the future, rendering the impact pathway of a global temperature rise by 4.4°C by the end of this century.

Transformation Risk Scenario: Greenhouse Gas Regulation and Carbon Price Impact Analysis

For the cement industry with high carbon emissions, the impact of GHG emissions control regulations is evident. The most important cement production bases of TCC at this stage have been inventoried, which are located in Taiwan and Mainland China, respectively. In terms of carbon system planning in Taiwan, the Climate Change Response Act was passed in the third reading by the Legislative Yuan on January 10, 2023. The legal basis for the collection of carbon fees is introduced and is expected to come into force as early as 2024. The national carbon trading market in Mainland China has been formally established in 2021, and the cement industry has yet been included in the national carbon trading system. For the carbon emissions regulation of the cement industry in the region, a cap-and-trade system is in force via the local government of China and group's strategy to control, and parts of the region using carbon trading pilot. Through TCC's assessment of the future changes in the yield of cementitious materials and the carbon emissions that meet the internal reduction targets, with the assumption of the enforcement of the carbon fee system in Taiwan and the inclusion of the cement industry in the national carbon trading system in Mainland China, combined with the three climate scenarios, i.e., STEPS, APS, and NZE2050, taken into account, the carbon prices analysis are as follows:



Note: Financial impact is the result of comparison with that of no carbon reduction measures were taken.

Faced with the major transition risk of "carbon trading/carbon fee/carbon tax for total carbon emissions control," TCC has initiated the transition as early as 2017, planning for the increase in the alternative raw materials and fuel, equipment and process enhancements, and ongoing research and development of carbon capture technology, renewable energy installation, improvement to the efficiency of power generation by waste heat recovery, among other mixed resilience strategies, so as to reduce carbon emissions generated from the cement process to increase the potential in operational reduction, effectively controlling the risks brought about by carbon pricing policies. Meanwhile, carbon emission intensity is incorporated as the key performance indicator (KPI) for plants in order to improve the reliability of internal carbon reduction targets. Moving forward, TCC shall not only continue to strengthen the carbon reduction and cement price transfer, so as to minimize the financial impacts of such risk on TCC.

Reduced by approximately NTD 4.19 billion financial impact from carbon price

Reduced by approximately NTD 6.51 billion financial impact from carbon price

Reduced by approximately NTD 14.88 billion financial impact from carbon price



Physical Risk Scenarios

TCC has regularly reviewed the extreme climate events affecting the company's operations and identified the physical risks with impacts on the company's operations for a long time. TCC has conducted the physical risk scenario assessment on droughts and typhoons in 2021. In 2022, TCC continued to incorporate floods and heatwaves into physical risk items of the scenario analysis through internal discussion, inventory, and assessment. TCC analyzed the risk level of each extreme climate of TCC's plants under future climate scenarios in Taiwan and Mainland China and formulated responsive adaptations to strengthen TCC's climate resilience.

In order to obtain a comprehensive understanding of climates risks of each TCC' s operational base under various climate scenarios, TCC completed the establishment and the introduction of the climate physical risk database, which combines weather observation data^{Note 1} and climate scenario information^{Note 2}. TCC collects and studies the definition of disasters^{Note 3} by domestic and foreign official institutes. Taking into consideration the disaster tolerance capability of each site, TCC calculates the occurrence probability and severity of dtisaster with climate information and a scientific assessing method. The Company then analyzes the short-, mid-, and long-term^{Note 4} disaster risk levels (high, medium, low) of 48 production bases in Taiwan and Mainland China through the risk matrix.

For the selection of scenarios, referring to the IPCC-AR6 climate change assessment report, TCC selected the ideal and extreme scenarios of the GHG emissions (SSP 1-2.6 and SSP 5-8.5, hereinafter referred to as 2.6 and 8.5 scenarios) for the physical risk scenario analysis. According to the results of the scenarios analysis, TCC established various strategies in response to each physical risk. Please refer to chapter 4.3.2 for more information.



Note 1: Precipitation and temperature data from observation stations of the Central Weather Bureau and IPCC AR6-CMIP6 global climate simulation information Note 2: Taiwan Plants use Taiwan Climate Change Projection Information and Adaptation Knowledge Platform (TCCIP) AR6 downscaling climate projection, while Mainland China Plants use IPCC AR6-CMIP6 climate simulation information.

Note 3: Definitions of official institutes and literature, for example, the maximum consecutive days without rainfall and SPI precipitation indicators for drought risk. Note 4: Short-term is set as within 3 years, mid-term is 3 to 5 years, and long-term is more than 5 years. Since there is no apparent difference among short-term scenario information the results of the analysis are not classifies by scenarios and are treated as base period data for the risk analysis.

(1) Floods risk - Scenario analysis Description of risk materiality

There is often sudden rain brought by a stationary front, a typhoon, or a low-pressure belt in Taiwan and South China region, where TCC's production bases are located, during the flood season (usually April to September). In the past, there were damages to production or transportation equipment caused by heavy rain, which resulted in extra operating costs and risk of operation suspension. Considering its plants' flood tolerance capability, TCC obtains an understanding of the level of each production base's flood disaster risk level through the climate scenario analysis.

Result of Risk Analysis

Most of TCC's operational bases are located in regions with low flood risks in short-term. Only few bases are located in high-risk regions. After the mid-term, there is no apparent difference between the numbers of high-risk bases under the two scenarios, but the number of bases located in medium-risk regions increases significantly. There is no apparent difference between the overall flood risk in the long-term and the mid-term under the 2.6 scenario. However, the flood risk is more significant under the extreme 8.5 scenario. There are 8 production bases located in high-risk regions, which are the Southern Taiwan, and the Provinces of Guangdong, Fujian, Hunan, and Liaoning in Mainland China.

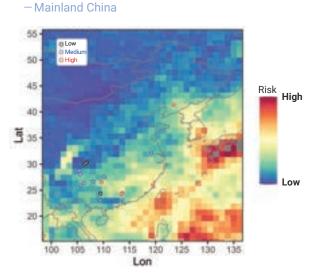
According to the results of the scenario analysis, the frequency of extreme rainfall increased, and the overall flood risk of TCC's production bases increased accordingly. TCC will give priority to strengthening the adaptation and response measures for production bases with mid and high flood risk.

Number of Bases

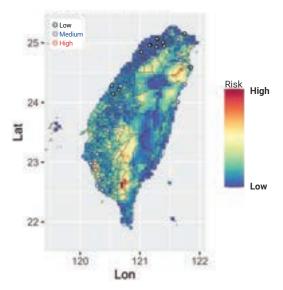
Table Result of risk analysis of droughts

Time (Scenario)	Low Risk	Medium Risk	High Risk
Short-term	37	5	6
Mid-term(SSP1-2.6)	23	19	6
Mid-term(SSP5-8.5)	22	24	2
Long-term(SSP1-2.6)	22	20	6
Long-term(SSP5-8.5)	17	23	8

Image Distribution graph of risk of floods (Long-term 8.5 scenario)



-Taiwan



(2)Droughts risk - Scenario analysis Description of risk materiality

Droughts not only affect the normal water use of TCC's production bases but also influence the operations of bases that rely on water transportation. During the serious drought in Central Taiwan in 2021, plants that were significantly influenced by the drought needed to purchase water for production to maintain their normal operations, which caused additional operating costs. TCC analyzes the drought risk level of each production base with the SPI-3 (Standard Precipitation Index), which is often used for drought analysis in the climate science, as well as climate scenario information.

Result of Risk Analysis

Only few bases are located in medium-risk regions according to the results of the short-term analysis. After the mid-term, the numbers of bases located in medium and high-risk regions increase significantly under the 2.6 and 8.5 scenarios. Especially, there are 14 bases at high risk of drought under the 8.5 scenario. Under the 2.6 and 8.5 scenarios, there is no significant difference between their overall drought risks in the long-term, which are mitigated compared to those in the mid-term, indicating that the overall drought risk in the mid-term is the most severe.

Observing the scattering of the high-risk regions with the map of drought risk under the long-term 8.5 scenario, most bases located in Mainland China are at medium or low risk, while most plants in Southern Taiwan are located in regions of high drought risk, and the drought risks of plants in Northern and Eastern Taiwan are low, in general.

Number of Bases

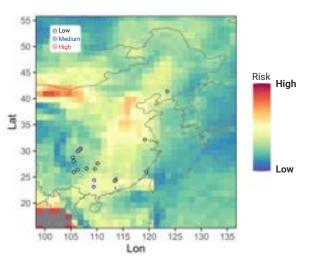
Table Result of risk analysis of droughts

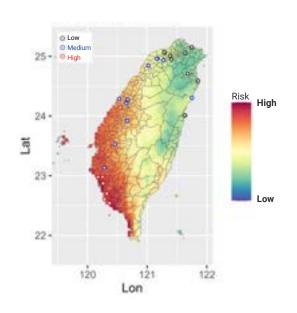
Time (Scenario)	Low Risk	Medium Risk	High Risk
Short-term	45	3	0
Mid-term(SSP1-2.6)	22	16	10
Mid-term(SSP5-8.5)	19	15	14
Long-term (SSP1-2.6)	25	14	9
Long-term (SSP5-8.5)	26	13	9

Image Distribution graph of risk of droughts (Long-term 8.5 scenario)

– Mainland China

-Taiwan





(3)Heatwave risk - Scenario analysis Description of risk materiality

Extreme high temperature may not only cause physical discomfort for employees when working on site but also result in the difficulty in product quality control and an increase in operating costs. In the summer of 2022, production and operations in some of the plants in Mainland China were also affected by the electricity limitation policy due to the extremely high temperature. TCC analyzed the severity of heatwaves in each production base with the climate scenario information, based on the standards for heat hazard of Taiwan and Mainland China.

Result of Risk Analysis

The results of the heatwave risk analysis tend to gradually intensify as time passes and scenarios progress. In the short-term, most of TCC's production bases are located in low-risk regions, and some are located in medium-risk regions. In the mid and long-term, under the 2.6 and 8.5 scenarios, the numbers of bases at medium risk increase, and few bases are at high risk.

As a result of the tropical marine climate, there are few extremely high temperatures in Taiwan; only some bases in Northern and Western Taiwan are at medium risk of heatwaves. High-risk bases in Mainland China are located in areas like Guangxi and Sichuan. Although the high-risk bases are few in the short, mid, and long-term according to the current analysis, it is the long-term trends that extreme heat will occur more frequently in the future. Therefore, TCC will still establish comprehensive adaptations and response measures for heat hazards.

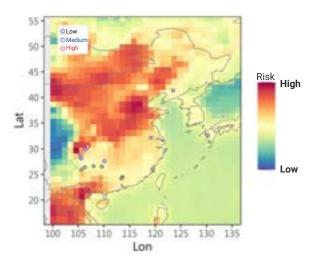
Number of Bases

Table Result of risk analysis of heatwaves

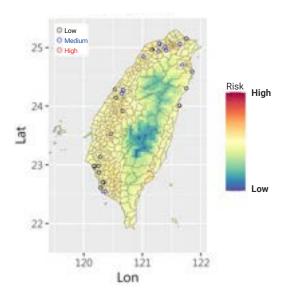
Time (Scenario)	Low Risk	Medium Risk	High Risk
Short-term	37	11	0
Mid-term (SSP1-2.6)	24	21	3
Mid-term (SSP5-8.5)	39	6	3
Long-term (SSP1-2.6)	24	21	3
Long-term (SSP5-8.5)	28	17	3

Image Distribution graph of risk of heatwaves (Long-term 8.5 scenario)

- Mainland China



-Taiwan



(4)Typhoon risk - Scenario analysis Description of risk materiality

Typhoon is a major natural disaster in Taiwan and the coastal area of Mainland China. It brings not only heavy rain, which causes floods, but also strong winds, which may lead to damage to plants and equipment, transportation suspension, or closure of offices and classes, resulting in losses due to operation suspension. TCC analyzes the frequency and severity of each production base hit by a typhoon and calculates typhoon risk by using information on typhoon track and intensity.

Result of Risk Analysis

According to the results of the analysis, about half of the bases are located in regions with medium or high risk of typhoon in the short term^{Note 1}. Most of the high-risk regions are located in Eastern and Northern Taiwan, and the coastal area of Fujian and Guangdong in Mainland China.

According to the information of climate science reports consolidated by the TCCIP^{Note 2}, under the extreme scenario, in the middle and at the end of the next century, the number of typhoons influencing Taiwan will reduce by 15% and 55%, and the proportion of intensive typhoons will increase by 100% and 50%, respectively. The frequency of typhoons hitting Taiwan may decrease, while the intensity may increase, on the other hand. TCC still proactively respond and manage the risk of typhoons.

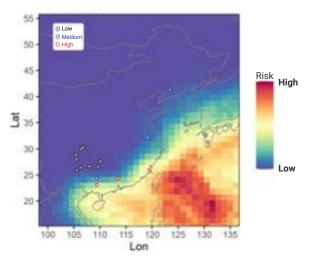
Number of Bases

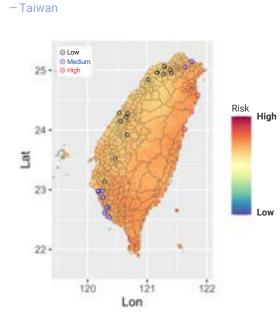
Table Result of risk analysis of typhoons

Time (Scenario)	Low Risk	Medium Risk	High Risk
Short-term	26	12	10

Note 1: There is no future scenario analysis information of typhoons. Therefore, there is only an analysis of risk in the short-term. Note 2: https://iccip.ncdr.nat.gov.tw/km_abstract_one.aspx?kid=20210810134743 Image Distribution graph of risk of typhoons (Long-term 8.5 scenario)

- Mainland China



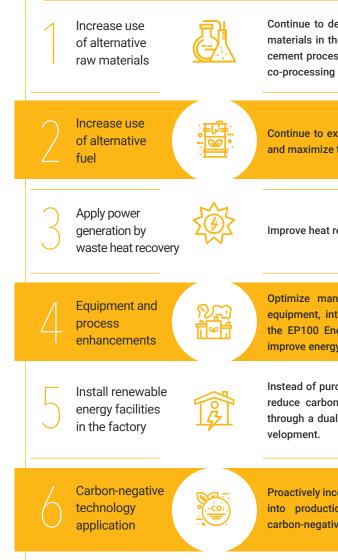


(4.3) Climate Action

Based on six climate actions, i.e., low-carbon circulation, natural disaster adaptation, supply chain mutual benefit, low-carbon products, R&D innovation, and development of new energy business ventures, TCC responds to the climate risks and opportunities (please refer to 4. 2.1 Climate Risk Identification and Assessment of this report for more information) to reduce the potential impact of operations and finance.

4.3.1_Low-carbon circulation

4.3.1.1_Low-carbon circulation actions



Continue to develop alternative raw materials to replace raw materials in the clinker process and clinker substitutes in the cement process, and maximize the external benefits of waste co-processing

Continue to expand alternative fuel sources, reduce coal use, and maximize the external benefits of waste co-processing.

Improve heat recovery and power generation efficiency.

Optimize manufacturing processes and energy-conserving equipment, introduce ISO international certification and join the EP100 Energy Productivity organization to continuously improve energy use efficiency.

Instead of purchasing green power certificates as a means to reduce carbon emissions, we are developing green energy through a dual-track approach of self-generation and self-development.

Proactively incorporate the result of research and development into production process to expand the application of carbon-negative technology.



4.3.1.2_Key Performance of Promotion

Proportion of Alternative Raw Materials Used	1
in Taiwan cement plants and in Mainland China	
Plants were 23% and 25% , respectively.	

- Assisted the industry in Taiwan in the treatment of nearly 1.101 million metric tons of waste.
- In 2022, The cement plants in Taiwan generated 108 million kWh of power from waste heat.

Equivalent to a 22% reduction in purchased electricity.

In 2022, the cement plants in Mainland China generated 811 million kWh of power from waste heat.		uivalent to a 37% reduction ourchased electricity.	
The improvement of energy-conserving measures has reduced 7.78 kWh of purchased electricity in 2022.	3,	nich is equivalent to 850 metric tons of CO2e nissions.	
As a member of EP100, TCC set a targeted energy productivity increase of 50% by 2040 compared with the base year of 2016.		The 2022 energy productivity has reached 59.6%, ahead of target.	

4.3.1.3_Management capital and investment cost

			Unit: NT\$ thousand
Year	2021	2022	2023 (including projected investments)
Alternative raw materials and fuel	2,845,025	1,649,965	4,840,095
Energy conserving and carbon reduction equipment	263,895	191,286	83,553
Equipment and process enhancements	2,362,635	1,338,983	2,636,862
Renewable energy equipment for self-consumption	23,327	546,875	939,105
Total	5,494,882	3,727,109	8,499,615

Note: The amount of investment in negative-carbon technology is described in chapter of R&D Innovation

TCC assessed the maturity of carbon reduction technology and analyzed the proportion of greenhouse gas emissions in the production process. The carbon reduction strategy for the 2050 Cement and Concrete Industry Roadmap for Carbon Neutral is centered on using alternative raw materials and fuel to effectively reduce the major source of emissions in Scope 1. When the regulations on carbon fees and carbon trading become increasingly stringent in TCC's main markets, i.e., Taiwan, Mainland China, and Europe, it can mitigate the impact on operating costs effectively. Types of alternative raw materials and fuel are diversified, most of which are industrial or domestic waste. Introducing alternative raw materials and materials can not only reduce wastes effectively but also diversify the risk due to price fluctuations of a single raw fuel.

The World Business Council for Sustainable Development (WBCSD) stated that cement co-processing technology is the most scientific, safe and effective way to treat waste, because the cement kiln has the characteristics of three highs: "high temperature, high retention time and high turbulence", which can completely decompose the organic matter in the waste. This technology is safe, economical and can effectively convert waste into energy, which is conducive to sustainable urban development and helps industries deal with waste and urban waste that are difficult to decompose on their own, achieving waste and carbon reduction benefits, just like an "urban purifier." In 2022, TCC assisted the industry in Taiwan in the treatment of nearly 1.101 million metric tons of waste, which is equivalent to 5.3% of total industrial waste in Taiwan. Ratio of alternative raw materials for cement reached 23%, resulting in a total of 135,573 metric tons of CO2e being reduced. Carbon emissions intensity of cement plants has reduced by 5.4% compared with the base year of 2016. The total carbon emission of RMC Plants has reduced by 8.90% compared with the base year of 2020. In the future, TCC will expand the use of biofuel to achieve carbon reduction in its own operations and to contribute to a circular economy by recycling resource.

Profit seeking is not the only objective of TCC. TCC also invested more than NTD 4 billion in constructing the TCC DAKA Renewable Resource Recycling Center (hereinafter referred to as "RRRC"). RRRC is scheduled to begin trial runs in the third quarter of 2023 and to be officially completed in 2024. RRRC will address Hualien City's waste crisis by using high temperature to transform organic waste into flammable gas used in cement kiln. This can prevent methane greenhouse gas emissions from landfill, which is equivalent to an annual reduction of 40,000 metric tons of carbon and can replace part of the fuel. It is estimated to handle at most 200 metric tons of waste daily. In order to reduce the impact of Ho-Ping Coal-Fired Power Plant on air quality and the greenhouse effect, TCC continues to invest in a series of energy transformation programs in three dimensions, including the improvement of existing equipment, energy conversion, and circular economy, investing in equipment renewal and reconstruction and maintaining financial stability by steady transformation. Please refer to 4.3.6 Development of New Energy Business - Energy Creation for relevant information.

100% of TCC's cement plants are equipped with power generation by waste heat recovery systems to address Scope 2 emissions. However, greenhouse gas emissions from electricity use account for about 4% of the total emissions from the cement production process. Nevertheless, TCC is still actively promoting energy-conserving measures to improve energy efficiency. In 2022, TCC generated 108 million kWh of waste heat in Taiwan, which is equivalent to a 22% reduction in purchased electricity; 811 million kWh was generated from waste heat in Mainland China cement plants, which is equivalent to a 37% reduction in purchased electricity.

As a result of the improvement of energy-conserving measures, including the retirement of lighting equipment in Suao Plant, Hoping Plant, Bade Plant, Guishan Plant, Dadu Plant, Tainan Plant, and the Operation Headquarters, the technological transformation of raw mill's triple flap valve, process equipment retrofitting, and conveying equipment retrofitting, 7.78 million kWh of purchased electricity has been reduced in 2022, which is equivalent to a reduction of 3,850 metric tons of CO2e emissions. All TCC cement plants have obtained ISO 50001 energy management system certifications. RMC plants and the Operation Headquarters are in the certification process and expected to be certified in September 2023. As a member of EP100, TCC set a targeted energy productivity increase of 50% by 2040 compared with the base year of 2016. The 2022 energy productivity has reached 59.6%, ahead of target. In the future, TCC will continue to improve its performance in energy conservation with high standards to create value of low-carbon and energy conservation.

TCC actively takes inventory of places for the establishment of renewable energy equipment within the Group, covering cement plants, mines, RMC plants, and Operation Headquarters. TCC gradually installs solar power generation facilities and energy storage systems, developing green energy by a dual-track approach of self-generation and self-development. In 2022, the renewable energy generation for self-consumption reached 307,683 kWh. In the aspect of transportation, as of the first half of 2023, TCC has replaced 363 concrete mixer trucks (including leased trucks) to meet the emission standards of the Phase V environmental protection regulations, which accounts for 76% of all concrete mixer trucks. In addition, TCC also plans to procure electric vehicles for company use. All cars are replaced with electric vehicles in the Operation Headquarters and the Low-carbon R&D Center; other plants and affiliates are replaced successively to speed up the transformation for low-carbon transportation.

4.3.1.4_Establishing an Internal Carbon Pricing Mechanism and Introducing AI to Accelerate Carbon Reduction and Transformation

To strengthen the promotion and management of each plant's carbon reduction targets, based on the research by the London School of Economics and Political Science, commissioned by the EPA Taiwan in 2020, TCC set an internal carbon price (ICP) per metric ton at NT\$300 as a reference for capital investment, operational transformation actions, and major decision-making. Taking the investment planning of equipment for adding fly ash to cement mill in Hoping Cement Plant as an example, its benefit on carbon reduction will reach NTD 9 million per year based on the internal carbon pricing. In addition, TCC implemented an internal carbon trading platform for the Group's cement plants on a pilot basis from July 2022 onwards, with reference to the Guangdong Carbon Emissions Trading Scheme and the EU Emissions Trading System (ETS). By means of the Group's carbon emission

control measures, the Group HO issues annual carbon emission credits to each cement plant based on the quarterly bonus assessment target of each plant and imports them into the internal carbon trading information platform. This provides short-term reference to the daily carbon trading price in Guangdong Province, while in the long run provides internal carbon price reference for pricing offers and matching trading, as well as contract performance at the end of the year. Group HQ will regularly review the transaction price, volume and remaining quota to optimize the operation of the relevant mechanisms. Through the internal carbon pricing and carbon trading management mechanism, the Group motivates each plant to achieve carbon reduction targets and promote the Group's sound carbon management.



Every year, through the AI carbon reduction management platform, TCC uses the production data from the plants to make an automated calculation of carbon emissions generated from raw materials and energy used, and analyzes the emission hot spots to provide suggestions for carbon reduction. The platform can further manage the connection between the carbon reduction KPI of each plant and its remuneration, influencing the bonus of senior managers and staff. In the future, it will expand gradually to connect with the core business and manage the Group's overall greenhouse gas emissions.

4.3.2_Natural Disaster Adaptation

4.3.2.1_Adoption Actions

Strengthen Water Resource Management

Optimize process water conservation, recycle, and reuse water resources.

Enhance the Climate Resilience of Plants

Grasp real-time information on climate change and optimize preventive measures and emergency response mechanisms. As for the impact on transportation and operations that might be brought by climate change, TCC establishes disaster adaptation facilities to mitigate the risk of operation suspension.

Water Footprint Labels

Through the water footprint certification, TCC discloses the amount of water used in its plants, demonstrating the performance of water conservation in its plants.



4.3.2.2_Key Performance of Promotion

Water usage intensity of cement plants in Taiwan and Mainland China was 293 liters and 308 liters per metric ton of cementitious materials, respectively.

16,000 metric tons of water was conserved cumulatively in 2021 after the completion of a new shaft water reclamation system at the Hoping Mine.

4.3.2.3_Management capital and investment cost

2021	2022	2023 (including projected investments)
244,728	45,539	76,521
16,723	47,744	4,727
18,186	19,092	25,763
1,634	3,006	1,650
281,271	115,381	108,661
	244,728 16,723 18,186 1,634	244,728 45,539 16,723 47,744 18,186 19,092 1,634 3,006

Message from the Chairman 01 Comprehensive Commitment to Climate 02 TCC's Climate Chronicles 03 Speeding up Net-Zero Transformation 04 Task Force on Climate Related Financial Disclosures 05 Moving Toward Net-Zero Future 06 Appendix

ISO 14046 water footprint and ISO 46001 water resources efficiency management system certification were introduced to 100% of TCC's cement plants in Taiwan.

240,000 metric tons of water was conserved in 2021 after the completion of pipe renovation and a discharge water reclamation project at the Suao Plant.

Unit: NT\$ thousand

Global extreme climate events are becoming more frequent, and the impact intensity and occurrence frequency increase day after day. TCC has many production bases. Plants that might be affected by typhoons are all insured against natural disasters in response to potential losses. Although there have been few typhoons affecting Taiwan since 2020, the annual premium of insurance against natural disasters has been increasing, which indicates that the plant's ability to cope with climate disasters is more and more important for the risk management of financial institutes. As for climate disasters, all TCC's RMC plants have established regulations for emergency response. Cement plants have even further established response plan for typhoons and floods in full response to possible future disasters.

Extreme weather events are growing infrequency around the world and resulting in increased impact. TCC operates many production sites and relies on a strong upstream and

downstream supply chain for the transportation of raw materials and products, as well as the deployment of a multinational supply chain. Therefore, the Company needs to implement adaptation actions to strengthen its operational resilience and its ability to respond to climate disasters. TCC monitors changes in water resources at each production site through government websites to strengthen its ability to prevent and respond to floods and droughts, and includes an optimal inventory and transportation flexibility adjustment mechanisms. TCC also reviews the extreme climate risks and take resilient measures to improve them through the most severe SSP8.5 scenario in the Sixth Assessment Report 3 published by the Intergovernmental Panel on Climate Change (IPCC). This time, TCC incorporated floods, droughts, heatwaves, and typhoons into risk scenario simulations, the results of which are described in chapter 4.3.2 Each plant's measures against the physical risks are as follows:



Description of Risk **Responding Measure**

for production

Suspension of

transportation

river

- Insure the high-risk and important equipment.
- Make inventory before the flood season to ensure the safety stock of raw materials and products.
- Actively strengthen the flood control facilities of the plants.



Responding Measure **Description of Risk**

- Shortage of water · Continuously reduce the water usage intensity for cement production
 - · Establish water storage facilities in medium and high-risk plants.
 - Introduce ISO 14046 water footprint and ISO 46001 water resources efficiency management system certification.
 - · Rainwater and process water recycling and purification facilities have been established at 24 RMC plants.
 - · Establish a water footprint management platform to timely monitor the water usage of each plant.
 - Guigang Plant is planning to transport raw materials by rail.
 - Enhance transportation capacity with the canal infrastructure of the local government in Mainland China.
 - · Proactively schedule the production of each plant to avoid the transportation of material or products being obstructed.



Overheated

hydration of RMC Blackout due to grid overload

Employee safety

Typhoons

Damaged

Description of Risk equipment

4.3.3 Supply Chain Mutual Benefit

4.3.3.1_Supply Chain Carbon Reduction Action



æ

Strengthen suppliers' carbon management

Require suppliers to collect data of carbon emissions and recognize excellent supplier partners, while requiring them to implement carbon reduction measures in the future.

Electrification of public transport and concrete mixer vehicles

TCC has set EV100 as the target direction and installed electric vehicle charging piles at major operating bases to replace traditional gas-powered company vehicles, and continues to evaluate the feasibility of introducing electric concrete mixers.

Responding Measure

- · Using the cooling facilities produce icy water to cool off RMC in the plant to maintain the yield rate.
- Keep in close contact with Power Corporation to ensure that important facilities can be shut down before the electricity suspension and resume production timely when the electricity is restored.
- Implement policies related to ISO 14001, ISO 45001 environmental and occupational health and safety.
- Avoid outdoor work during high-temperature period, or suspend work if the when the high-temperature threshold is reached.
- · Provide employees with high-temperature allowance and cooling accessories in summer.

Responding Measure

- Purchase insurance products to reduce disaster damages.
- Establish instructions for emergency responses to typhoons that are applicable to all plants, follow the strengthening and responding measures of the SOP before and during a typhoon, and report to the headquarters regularly.
- Set up a typhoon response team for each base to conduct typhoon preparation measures before the typhoon warning is announced. Examine and maintain the equipment, buildings doors windows and slopes. Prepare flood control measures and substitute water and power supply equipment. Follow the office closure announcement by local governments, and continue to pay attention to the latest status of the typhoon.



Establishment of logistic fleet of electronic vehicles

Electrification of large transportation vehicles to reduce carbon emissions from transportation and create credits for carbon reduction in the transportation sector.



Alternative Maritime Power and eco-friendly fleet of vessels

Use Alternative Maritime Power during vessel operation at ports to reduce the use of onboard generated power, and procure highly effective eco-friendly vessels to improve fuel oil consumption efficiency.

4.3.3.2_Key Performance of Promotion

The carbon data collection from 64.6% of the critical tier-1 suppliers in Taiwan has been completed. Conduct annual fieldwork to improve the suppliers' ability to collect carbon emissions data and reduce carbon.

After the Alternative Maritime Power system was installed in the existing cement carriers, fuel oil usage during loading and unloading can be reduced. As the Alternative Maritime Power facilities improve gradually, carbon emissions will be reduced by more than 2% compared to that before the improvement.

As of the first half of 2023, TCC has replaced 363 concrete mixer trucks (including leased trucks) to meet the emission standards of the Phase V environmental protection regulations, which account for 76% of all concrete mixer trucks. A total of 81 concrete mixer trucks that meet the Phase VI environmental protection regulations have been leased.

Taiwan Transport & Storage Corp., TCC's subsidiary, procured two electronic trucks, making it the first company in Asia-Pacific region to introduce Europe's most advanced electric trucks.

After a once-in-2.5-year docking overhaul, cement carrier fuel consumption decreased by about 3%.

4.3.3.3_Management capital and investment cost

			Unit: NT\$ thousand
Proect	2021	2022	2023 (including projected investments)
Procurement of new eco-friendly bulk carriers ^(Note1)	466,732	1,723,390	-
Procurement of new eco-friendly cement vessels ^(Note2)	-	290,292	-
Docking overhaul of cement carriers	-	40,369	26,098
Transformation of existing cement carriers (Installation of Alternative Maritime Power system)	30,602	24,435	10,547
Construction of Alternative Maritime Power systems	14,549	20,154	6,916
Electrification of large transportation vehicles	-	17,400	17,400
Carbon data collection and fieldwork by third-party consultants	300	700	700
Total	512,183	2,116,740	61,661

Note1: The project of procurement of new eco-friendly bulk carriers ended in 2022. No new project in 2023.

Note2: The rest payments of new eco-friendly bulk carriers plans finish in 2024 and 2025. No payment in 2023 based on the payment schedule.

In order to expand the influence of the green supply chain, TCC incorporates the concept of the product lifecycle and, with reference to the Greenhouse Gas Management Document4 released by SBT in 2018, plans the short-term emissions inventory data collection, together with mid- and long-term reduction, as well as ongoing information disclosures and supply chain communication to reduce carbon emissions. TCC has been requesting suppliers to collect carbon emissions data since 2021, annually distributing carbon questionnaires to suppliers for a survey. Consultants will conduct a review and calculation after

the data collection and carry out fieldwork on 10 suppliers every year to complete the mentoring of the overall supply chain. The carbon data collection from 64.6% of the critical tier-1 suppliers in Taiwan has been completed in 2022. Annual fieldwork will be conducted to improve the suppliers' ability to collect carbon emissions data and reduce carbon. The data coverage rate is expected to reach 90% of the critical tier-1 suppliers in Taiwan by 2030, providing a thorough understanding of the status of suppliers' carbon emissions. Subsequently, TCC is planning to request suppliers to implement carbon reduction in the future. If

the supplier does not conform to the requirement and still has no improvement after the assistance and mentoring, TCC will terminate the cooperation with the supplier. A total of 331 suppliers participated in the 2022 Supplier Conference, which not only announced the target policy of requiring first-tier key suppliers to collect data of carbon emissions, third-party consultants were invited to provide education and training on carbon management and supplier practices related to carbon inventories. The company also recognized five suppliers for their excellent sustainability performance. The chairman of the Group personally expressed to suppliers the expectation of jointly implementing a green supply chain, which is also the standard of TCC's future green procurement, and invited the supply chain partners to join hands and reduce carbon emissions.

The transportation of TCC's upstream and downstream supply chain mainly relies on shipping and truck transportation. In the aspect of transportation, as of the first half of 2023, TCC has replaced 363 concrete mixer trucks (including leased trucks) to meet the emission standards of the Phase V environmental protection regulations, which accounts for 76% of all concrete mixer trucks. TCC is planning to increase the eco-friendly concrete mixer vehicles in the future and continue the feasibility assessment of introducing electronic concrete mixer vehicles based on the development of the market and techniques. TCC's subsidiaries, Ta-Ho Maritime Corporation and Taiwan Transport & Storage Corp., use self-owned carriers to carry out logistics and transportation. In order to develop the green logistics services, Ta-Ho Maritime Corporation improves oil efficiency and transportation capacity through vessels replacements and the Alternative

4.3.4_Low Carbon Products

4.3.4.1_Low-carbon products and services action



Obtain recognition for low environmental impact products

Continuously promote cement products to obtain gold environmental labels. Obtain recognition for low-carbon cement products and low environmental impact products

Taiwan Plants continuously promote cement products to obtain gold environmental labels. Mainland China Plants obtained local recognition for low-carbon cement products. Maritime Power system transformation of the existing vessels. Currently, it has procured 2 eco-friendly cement carriers. After a once-in-2.5-year docking overhaul in 2022, cement carrier fuel consumption decreased by about 3%. Ta-Ho also works with a renowned Japanese shipbuilder to design the third generation high-efficiency carriers which will start operation in the first quarter of 2025. Carbon emissions are expected to be reduced by 24.2%.

Since 2020, TCC has required all carrier vessels to switch to low-sulfur fuel oil, which is better than the emission standard regulated by the International Maritime Organization (IMO). Furthermore, the ports of Taichung, Kaohsiung and Hoping have been gradually equipped with an Alternative Maritime Power system. After the Alternative Maritime Power system was installed in the existing cement carriers, fuel oil usage during loading and unloading can be reduced. As the Alternative Maritime Power facilities improve gradually, carbon emissions will be reduced by more than 2% compared to that before the improvement.

In addition, the Group's subsidiary, Taiwan Transport & Storage Corp., purchased two new electric trucks in 2022, making it the first company in the Asia-Pacific region to introduce Europe's most advanced electric trucks. TCC plans to purchase at least three more electric trucks in 2023, gradually establishing carbon reduction credits for a fleet of electric trucks for the clients' deduction. It plans to introduce electric tractor heads in the future to provide more choices for low-carbon transportation.



Promote carbon footprint system for cement and concrete

Continuously expand the number of products with carbon footprint certification and pursue carbon reduction label certifications, which is to be reviewed and implemented every two years.

Commitment to Carbon Neutral Concrete

Implement the 2050 Cement and Concrete Industry Roadmap for Carbon Neutral.

4.3.4.2_Key performance

Portland Type I Cement is the only cement product that obtained the Environmental Protection Administration (EPA) "Product Carbon Footprint Reduction Label" in the cement industry of Taiwan.

All RMC plants in Taiwan have obtained carbon labels from the Environmental Protection Agency for their concrete intensity specifications of 280kgf/cm², 350kgf/cm², and 420kgf/cm².



Unit: NT\$ thousand

PII, PO, and PC Cement that are produced by Mainland China Plants obtained low-carbon labels, accounting for 79% of the total shipments.

4.3.4.3_Management capital and investment cost

			onit. N15 thousand
Project Year	2021	2022	2023 (including projected investments)
Consultancy and verification of the carbon footprint of Portland Cement Type I (bulk)	-	1,007	265
BS 8001 Circular Economy Renewal Certification Checking Operation	-	150	-
RMC ISO 14064 & ISO 14067 project consulting and certification	-	7,384	1,737
Maintenance of Carbon Reduction Label of Taiwan Cement Plants	780	-	1,575
Maintenance of Carbon Label of Taiwan RMC Plants	-	1,620	3,640
Application of Carbon Reduction Label of Taiwan RMC Plants	-	-	3,270
Low-Carbon Cement Label certification of Mainland China Plants	1,540	869	1,605
Total	2,320	11,030	12,092

TCC is committed to developing environmentally friendly products. In addition to setting up a low-carbon building material R&D center to develop new types of concrete that can replace limestone as the main ingredient, and explores the legal issues of low-carbon emissions concrete at GCCA expert meetings. All of TCC's Portland I, II, IV, and I (low alkali) cements manufactured in Taiwan have already obtained the environmental labels. Since 2019, TCC has commenced product carbon footprint initiatives. In 2020, TCC took the initiative to apply to the Environmental Protection Administration (EPA) for the establishment of Product Category Rules (PCR), and obtained the first EPA "Product Carbon Footprint Label" in the cement industry with the highest market share and the gold-level environmental label certification for Portland Type I Cement. In 2021, it was verified that the carbon footprint reduction of the Suao Plant and the Hoping Plant was 11% and 5.5% respectively, both meeting the 3% standard set by the Environmental Protection Administration (EPA). TCC was subsequently awarded the first EPA "Product Carbon Footprint Reduction Label" in Taiwan's cement industry. In the future, TCC will gradually expand the carbon label and the carbon reduction

label to Portland Type II, III, IV, and V Cement. PII, PO, and PC Cement, which are produced by Mainland China Plants, have obtained the low-carbon labels and can be supplied according to customers' demand. The shipment of cement with low-carbon label accounted for 79% of the total shipments in 2022, seizing opportunities in low-carbon cement market.

All RMC Plants in Taiwan have obtained carbon footprint labels from the Environmental Protection Agency for their concrete intensity specifications of 280kgf/cm2, 350kgf/cm2, and 420kgf/cm2 at the end of 2022. TCC will further obtain carbon labels 5 according to the carbon reduction performance in the future. Also, TCC will gradually expand ISO 14067 carbon footprint certification of concrete products. TCC helps customers to create a comfortable building environment while providing low-carbon emissions products to reduce the impact on the environment, and encourages concrete customers to apply for green building certification to expand sustainable construction and sustainable urban infrastructure, and to gradually fulfill the commitment to concrete carbon neutrality.

EPA Carbon Label Certification

- Portland Cement Type I
- Portland Cement Type II to V (planned to be obtained)
- Three concrete specifications of Taiwan RMC Plants
- 280 kgf/cm2 (4,000 psi)
- 350 kgf/cm2 (5,000 psi)
- 420 kgf/cm2 (6,000 psi)

Establishing the Standard for the Cement Industry in Taiwan

The 1st Carbon Footprint Label & Carbon Reduction Label

Carbon footprint is defined as the greenhouse gases of an activity or product directly and indirectly generated from its while life cycle, including raw material procurement, manufacturing, distribution and sales, use, and disposal or recycling in the end. To effectively capture the GHG emissions from its products, TCC launched the product carbon footprint Label from EPA Taiwan. In 2021, the carbon footprint of bagged cement by the Suao and Hoping Plant was verified as reduction of 11% and the carbon footprint from the Hoping Plant by 5.5% respectively, both way above the 3% reduction standard for the Carbon Reduction Label issued by the EPA Taiwan. TCC thus became the first cement company with products labeled with the "green footprint" in Taiwan

4.3.5_R&D Innovation

4.3.5.1 R&D actions

Development of UHPC green building materials

Develop cement building materials with high intensity to extend lifecycle and reduce carbon emissions.

Oxygen-enriched and pure oxygen carbon capture techniques

Continue to break through the threshold of carbon capture technology and develop negative carbon techniques.

zation Establish a smart model for consumption reduction, analyzing

and forecasting the optimized operation with sensors in the workplace.

Message from the Chairman 01 Comprehensive Commitment to Climate 02 TCC's Climate Chronicles 03 Speeding up Net-Zero Transformation 04 Task Force on Climate Related Financial Disclosures 05 Moving Toward Net-Zero Future 06 Appendix

EPA Carbon Reduction Label

Certification

 Portland Cement Type I Three concrete specifications of Taiwan RMC Plants (planned to be obtained) • 210 kgf/cm2 (3,000 psi)

ISO 14067 Carbon Footprint Certification

 Full lineup of concrete products between 1,000 - 10,000 psi



Application of AI smart kiln optimi-

3D printing cementitious materials

Develop building materials that can be printed on a larger scale and have commercialization potential.

High efficiency combustion with alternative fuel

As part of the industrial low-carbon transformation promotion program, alternative fuel is introduced to Suao Plant to improve combustion efficiency.

4.3.5.2_Key Performance of Promotion

TCC is planning the construction of an oxygen-enriched (liquid oxygen) combustion system at the Suao Plant, which is estimated to save 8,967 tons of coal per year upon completion, equivalent to a reduction of 26,870 tcO₂e.

The 3m*3m large printing test for 3D printing cementitious materials has been completed.



The Suao Plant is also planning a high efficiency combustion program with alternative fuel to further reduce greenhouse gas emissions by substituting coals with biofuel. The walls and curtain walls of the DAKA Renewable Resource Recycling Center (RRRC) are made of UHPC materials, whose characteristics of high intensity that enables them to replace rebars and longer product lifecycles reduce product carbon footprint by more than 60%.



Unit: NT\$ thousand

4.3.5.3_Management Capital and Investment Cost

Project	Year	2021	2022	2023 (including projected investments)
Ultra-High Performance Concrete (UHPC)Note1	4,658	304,614	. 22,950
Low-Carbon 3D Printing Materials Researc and Development Project	h	-	2,006	. 22,700
ITRI - Calcium Loop Carbon Capture Tec (including industrialization cooperative re		11,239		The research project has been
Development of Efficient Biological Carb Sequestration and Utilization Techniques		2,250	-	completed and closed.
ITRI - Indirect Carbonation Techniques fo Basic Oxygen Furnace Slag (BOFS))r	-	400	The research project has been completed and closed.
High efficiency combustion with alternat fuel project	ive	-	-	50,000
Oxygen-enriched and pure oxygen carbon capture techniques	n	-	-	13,171
Total		18,147	307,020	86,121

Note1 :The capital and investment cost are mainly in 2022, cause the estimated investment significant decline in 2023.

In order to enhance the efficiency of alternative fuel use, TCC is planning add an oxygen-enriched (liquid oxygen) combustion system at the Hoping Plant, which is estimated to save 8,967 tons of coal per year upon completion, equivalent to a reduction of 26,870 tCO2e. The Suao Plant is also planning a high efficiency combustion program with alternative fuel to further reduce greenhouse gas emissions by substituting coals with biofuel. With the increasing demand for resilience in the built environment, TCC has combined its unique techniques, determination in low-carbon development, leadership position in innovation, and commitment to the mutual benefit of the earth to invest in a full range of low-carbon techniques and product development. Low-carbon emissions development is identified as the core objective from production process carbon reduction, recycling to product life cycle.

Since 2011, TCC has been actively investing in the research and development of carbon capture technology, having partnered with ITRI to develop the 1st generation of 1.9MWt and new generation of 500KWt pilot plant CO, carbon capture system over the years. It will be first applied to the oxy-calcination scale-up process planning (designed to capture 100,000 tCO₂ per year) at the #1K production line of the Hoping Plant, thus accelerating the progress of commercial operations. This technology was awarded the R&D 100 Award for Industry Innovation by The Oscars of Invention - The Chicago Tribune. Based on the carbon capture techniques in the past, TCC is planning to apply oxygen-enriched and oxy-fuel combustion techniques to the carbon capture and recycling system. It will enhance fuel combustion efficiency and store concentrated CO₂ at the same time, making it the latest carbon capture technique.

Ultra-High Performance Concrete (UHPC) has explosion-proof properties that can be utilized to make energy storage cabinets. Additionally, the walls and curtain walls of the DAKA Renewable Resource Recycling Center (RRRC) are made of this material. UHPC has high intensity characteristics that enable it to replace rebars and provide longer product lifecycles, reducing weight when used as a PC plate building material and decreasing the product's carbon footprint by more than 60%. There is potential for its application to general construction and demand for special functions. UHPC does not need rebars and features fast prototyping, making it an excellent base for 3D printing materials. Among the many large-scale 3D printing materials, UHPC is cost-effective, strong, colorful and suitable for large-scale printing, with commercial potential for supporting the development of low-carbon architecture techniques. Through innovative research and development, TCC is committed to exploring low-carbon solutions for the cement industry, and harnessing carbon reduction technologies and green building materials development that are superior to those of the industry, so as to serve as a benchmark for the manufacturing industry to achieve net-zero transformation.

Ultra-High Performance Concrete (UHPC) Whole New Applications of Low-Carbon Building Materials

Ultra-High Performance Concrete (UHPC) is the most innovative cementitious engineering material developed over the past 30 years. It was formulated by TCC's Low-Carbon R&D Center. Compared with conventional concrete, UHPC has ultra-high performance in mechanical properties, high mechanical compressive strength, and outstanding durability, marking a significant engineering advancement. Buildings made of traditional concrete offer a life span of 50 to 70 years, yet UHPC buildings can last for 100 to 120 years, reducing building reconstruction and the resulting waste, which puts carbon reduction into practice. TCC plans to complete the UHPC mass production plant in 2023 and take advantage of the material's fireproof and explosion-proof properties to develop patented energy storage cabinets, with mass production commencing in 2023.



| UHPC太極無盡藏

4.3.6_Development of New Energy Business 4,3,6.1_Five Energy activities











Energy Creation

Development of Diversified Renewable Energy Develop diversified sources of green energy, and continue to develop new renewable energy plants.

Energy Storage

Investment in Smart Energy Storage Business Enhance energy storage technology and applications, and strengthen electric power auxiliary service capabilities.

3 **Energy Transmission**

Development of High-Power Cells

Integrate the advantages of energy creation and storage, and upgrade battery R&D and the electric transportation market.

4 Energy Supply

Low-Carbon Lifestyle with Energy Storage Integrated Charging Products Develop the low-carbon energy storage integrated charging station to improve the efficiency of power system.

Energy Solution

Supporting Enterprise to Obtain Green Energy Establish one-station energy management services, providing priority access to renewable energy for small and medium-sized enterprises.

4.3.6.2_Key Performance of Promotion

The targeted renewable energy installed capacity is $198\ MW$ by the end of 2024 (including Taiwan and Mainland China).

The power generated from renewable energy sources was 212 million kWh (from 2020 to 2022), equivalent to a reduction of more than 106 thousand tCO₂e.



4.3.6.3_Management Capital and Investment Cost

			Including projected investments	projected investments		
Project	2021	2022	2023	2024	2025	
Solar power project sites	195,429	40,362	18,204	37,890	13,455	
Fishery and electricity symbiosis project sites	1,205,494	738,454	1,988,589	2,863,797	357,975	
Wind farms	50,357	82,691	246,493	1,184,407	-	
Geothermal energy development	300	6,504	381,572	147,921	63,395	
Ocean energy development	5,225	18,443	33,811	1,623,431	1,000,000	
Energy storage	116,569	2,658,684	9,031,314	-	-	
Green buildings	1,289,007	5,441,368	3,006,000	59,000	-	
Super Battery machine and equipment	105,870	5,574,632	4,477,000	1,448,000	1,050,000	
Charging stations (Taiwan)	-	72,157	12,000	-	-	
Feasibility research on small hydropower	-	1,417	3,306	-	_	
Total	2,968,251	14,634,712	19,198,289	7,364,446	2,484,825	

The cumulative installed capacity of energy storage is 796.5 MWh as of the end of 2023 (including Taiwan and Mainland China).

1,311 charging stations were established as of the end of 2022 (Global).

Unit: NT\$ ten thousand

Renewable energy plays an indispensable role in the global trends of net-zero transformation. The application of new energy is the theme for TCC's industrial development in the future. TCC is moving toward the target of becoming an all-round energy group, covering the development of renewable

energy with smart energy storage system, high-power cells, charging services that connect to the generation of electric transportation, and green energy trading in recent years. TCC looks forward to providing all-round energy solutions to assist enterprises with energy transformation.



4.3.6.4_Energy Creation - Development of Diversified Renewable Energy

TCC is devoted to the development and investment in renewable energy, expanding with approaches of self-consumption and self-development. Following the government's pace for energy transformation, TCC is also proactively conducting the development of solar power, wind power, geothermal and ocean thermal energy conversion. TCC promotes the establishment of solar and wind power plants in Changhua, Yunlin, Chiayi, Tainan, Pingtung city, etc., among which the first fishery and electricity symbiosis is one of the main development projects, combining fishery and solar power equipment and making

the most efficient use of land resources. On the other hand. TCC explores the possibility of diversified renewable energy. TCC has been working with CPC Corporation for the drilling of wells for the Vakangan Geothermal project in Taitung since 2022. In 2023, TCC worked with ITRI on capacity testing and geothermal turbine planning. They will establish a 1 MW geo thermal power plant in a 3-hectare area. The geothermal power plant construction is expected to be completed in the fourth quarter of 2024, promoting local potential for green energy.



4.3.6.4.1 TCC Hoping Power Plant Energy Transformation Plan

TCC Hoping Power Plant is undergoing energy transformation. In addition to the solar power for self-consumption on the roofs of the buildings at the plant site, there are bio alternative fuel, small hydropower, and ocean thermal energy conversion systems for renewable energy as well.



Bioenergy

The pre-planning assessment was completed in 2022, including a survey on the biomass sources, means of access, transportation, and storage, the selection of gasification system, economic benefit analysis, and an analysis of pertaining laws and regulations. In 2023, TCC will continue further feasibility assessment and research for biofuel, looking forward to replacing and reducing coal usage.

Small hydropower project

TCC plans to set up small hydropower units at the existing warm water discharge canals of Ho-Ping Power Plant, generating power from potential energy provided by cofferdams. The hydraulic model tests and hydraulic analyses for the small hydropower installation at the discharge canals on the south and north side were completed in December 2022. In 2023, the feasibility research and analysis report of small hydropower will be obtained, and its results will serve as a reference for the subsequent planning.

Ocean thermal energy conversion system

In order to speed up the development of renewable energy and the potential of the rich energy resources in the eastern ocean, TCC will promote the world's first MW-level ocean thermal energy conversion system in Hualien County. This system will generate energy from the temperature differences between the warm waste water from Ho-Ping Power Plant and the cold deep ocean waters. The preliminary feasibility assessment, including the deployment of underwater pipelines, water wells, generators, and the economic return rate on investment, for the ocean thermal energy conversion system was completed in October, 2022. In 2023, in response to the ocean thermal energy conversion system construction, TCC will commence procedures for environmental impact assessment. It is expected to become the base load green energy for Taiwan upon its completion and operation.

4.3.6.4.2 Renewable Energy Capacity

Scope covers Taiwan and China

Item		2018	2019	2020	2021	2022	2023	2024	2025	2026	2027	Total
				Operational			Under	Construct	ion / Unde	r Developr	nent	
Self-deve-	Solar	43	-	106	363	3,233	24,567	183	684	207	-	
loped and self-used	Wind Power	-	-	-	-	-	-	11	-	-	-	
	Solar	1,999	10,078	2,102	-	43,433	24,472	55,850	10.000	-	-	
Bulk tariff ^{Note 1}	Geo- therma Energy	-	-	-	-	-	-	1,000	-	-	-	
	Wind Power	-	7,200	14,400	-	-	-	9,000	-	6,000	1,500	
	Ocean Energy	-	-	-	-	-	-	-	-	-	2,000	
Total install capacity	ed	2,042	17,278	16,608	363	46,666	49,039	66,044	10,684	6,207	17,000	

lote 1: Bulk tariff includes Corporate renewable power purchase agreements (CPPA).

Note 2: The estimated installed capacity information after 2023 of this table is presented by the latest information that we have before the issuance of this report. The actual status is subject to the rolling adjustments based on the progress of each project site

Renewable energy installed capacity Estimated by end of 2024 >190 MW

Self-generation and self-used capacity By the end of 2024 28.506 kW

Renewable energy generation in the past three years (from 2020 to 2022) >212 million kWh **Reduction of over** 106,000 tCO2

Renewable energy generation Estimated accumulation by end of 2024 >659 million kWh Reduction of over 330,000 tCO2

<u>е</u> фФ

4.3.6.5_Energy Storage - Investment in Smart Energy Storage Business

Using renewable energy has become a common approach for carbon reduction adopted by companies. Since the intermittency of renewable energy makes energy storage technology wait for a breakthrough, a comprehensive energy storage system will become the key to stable energy supply. In 2021, TCC acquired Engie EPS, an European energy storage company, and renamed it NHOA, whose project sites cover Europe, America, Oceania, and Africa. With the latest technologies and the techniques communication of NHOA, to expand its energy storage business, TCC entered the global market of energy storage and charging station and became the fourth largest energy storage company in the world. Its business scope ranges from energy storage systems, microgrids, to electronic vehicle charging stations.TCC has developed diversified energy storage applications. For example, in 2021, TCC launched the first 5 MW large scale AFC (Automated Frequency Control) smart energy storage system in Changhua Coastal area. The revenue from sales of energy for 2022 is nearly NTD 29 million. It

has also helped Taipower improve power supply stability. During the blackout incidents in 2021 and 2022, energy storage sent out electricity to support Taipower and stabilized the frequency of the regional grids. Furthermore, the 10 MW E-dReg smart energy storage system installed in the Hoping Plant passed Taipower's performance test and joined the energy trading platform in March 2023. There are also other large-scale project sites under construction, such as energy storage systems like the 35 MW E-dReg of Suao Plant, the 100 MW E-dReg of TCC LIEN-HSIN Green Energy Corporation LTD. in Hoping, the 50 MW E-dReg of Hualien Plant, all of which have passed the grid connection review of Taipower. All will be completed successively in 2023.



4.3.6.5.1_Cumulative Energy Storage Capacity

Scope covers Taiwan and China

		Unit MWh
2021	2022	2023
Operational	·-· Under constructio	DN (including operational) ····
5.1	8.7	796.5

In response to the trends of the low-carbon transportation vehicle. it is expected that the laws and regulations of the government will focus on the parking spaces dedicated to the electric vehicle and the installation of charging facilities and further regulate specific areas. As the demand for charging increases, the installation of energy storage equipment will become more important. Please refer to chapter 4.3.5 R&D Innovation for more information on the application of UHPC. TCC launched Ultra-High Performance Concrete (UHPC) energy storage cabinets in July 2022, making it the world's first energy storage facility that focuses on both environmental protection and fire and explosion resistance. It reduces carbon emissions by 50% compared to a common metal energy storage cabinet. We are looking to optimize it by offering different sizes to enhance the flexibility in the deployment of energy storage and its application fields, providing customers with energy storage solutions that are more low-carbon, safer, and more reliable. Additionally, TCC also continues to develop the application of UHPC on low-carbon sustainable building materials. Since UHPC has the plasticity of concrete materials, it can extend the lifecycle of the building material and reduce carbon by at least 60% compared to traditional concrete.

4.3.6.5.2_UHPC Energy Storage Cabinet World's First Low-Carbon Fire-Proof Energy Storage Cabinet

TCC is devoted to R&D innovation of new techniques and low-carbon products. Its UHPC energy storage cabinet obtained the innovation patent for "portable cabinet and energy storage equipment" in 2022. Compared to the standard metal cabinet, it can reduce carbon by 50% while having the same volume capacity and offering other advantages: In general, the metal energy storage cabinet must be placed



outdoors and keep at a distance from the building, as mandated by the applicable Fire Services Act, which restricts its placement inside buildings. Harnessing the properties of UHPC, the UHPC energy storage cabinet of TCC passed the certification of CNS 12514-1/-8 and comes with three-staged fire-extinguishing devices. It is certified for fire safety and can serve as indoor energy storage system, functioning as an emergency power supply for business offices or apartments. This technology reduces the reliance on generators, leading to improved carbon reduction. As a result, it has high potential in the market.

The First UHPC Energy Storage **Cabinet Application Case**

In July 2022, TCC launched the world's first UHPC energy storage cabinet that is safe and low-carbon at 7-11 Yawan Branch. Using the high-performance battery cells of E-One Moli under the TCC Group, TCC created Taiwan's first DC-DC charging station at a convenience store. The new energy model established at 7-11 Yawan Branch will first use solar power and a small energy storage system. When there is a blackout, the microgrid will automatically switch from the grid connection mode to using solar power and energy storage batteries to provide a power supply under emergencies.



|UHPC儲能櫃

4.3.6.6_Energy Transmission - Development of High-Power Cells



In order to achieve the goals of net-zero emissions through low-carbon transportation, many countries establish policies regarding electric vehicles, which accelerates the development of electric vehicles, and pay attention to the advancements of battery techniques. E-One Moli of the TCC Group is dedicated to the development of the rechargeable lithium-ion battery and the mass production of the ultra-high power cylindrical cells. Its battery cells continue to be applied to the high-performance products of the next generation, including markets of high-class super cars, high-class heavy electric bikes, and off road electric bikes. It also successfully enters the field of electric vertical take-off and landing (eVTOL) aircraft and gets involved in the development of transportation electrification, creating the brand image of providing advanced lithium-ion batteries that are safe, high-energy, and high-power. E-One Moli not only continuously refines the base for high-power battery cells but also proactively improves their cycle life to stabilize its market position and realize the circular concept of battery reuse.

In 2021, TCC announced a NTD 12 billion investment in the construction of a super battery factory in Kaohsiung, which is expected to be put into production in the second half of 2023. It will produce ternary Nickel batteries that are high-capacity and high-C-rate. The production capacity will be 1.8 GWh, providing the long-range battery capacity required for 24,000 electric vehicles for one year. Besides, E-One Moli's production equipment at plants in Tainan Science Park is under improvement. From 2021 to 2023, the energy conservation and carbon reduction project has been implemented. The cumulative energy-conserving result was 2.88 million kWh per year, which accounts for 5% of the electricity consumption of the whole plant and improves the energy efficiency during the process of battery production. TCC's overall production capacity of batteries is expected to reach 3.3 GWh per year by 2024. In the future, TCC will continue to pay attention to the global demand for power cell services, proactively develop and grasp the emerging niche market in the low-carbon economy.



.3.6.7_Energy Supply - Low-Carbon Charging Products



In March 2022, NHOA, TCC launched Taiwan's first In response to energy transformation, TCC fully understood that the energy storage system is the key green-energy-only charging station "24K Green" at to stable energy supply; therefore, TCC developed an TCC DAKA in Hualien, which is 100% supplied by solar power. Currently, TCC has 9 charging stations energy storage integrated charging combination to meet the needs of the market. TCC's energy storage being launched or under construction in Taiwan, 6 of integrated charging station adopts a DC-DC design. which are energy storage integrated charging stations. The use of electric vehicles is expected to increase Energy will first be stored in the energy storage system and then be provided to the electric vehicle gradually due to the relevant laws and regulations by the energy storage system. As controlled by the and carbon reduction trends, such as the requirement program, the energy storage system will automatically of arrangement of parking spaces dedicated to the save the energy during the off-peak period and charge electric vehicle and its charging facilities at public the electric vehicle during the peak period, which can parking lots, which further increases the demand significantly mitigate the burden on the grid during for the establishment of charging facilities. TCC will the peak hours. Take the 180 kW charging station as continue to seize the opportunities in the market of an example, incorporated with TCC's 145 kW small new energy business, strengthen multiple applications energy storage facilities, only 40 kW power from the of the techniques, and improve the convenience of grid is required, and the rest is provided by the energy the charging process to make new energy fit in the storage system, which can reduce the occurrence of lifestyle of the public. instant overload of the grid.

4.3.6.7_Energy Supply - Low-Carbon Lifestyle with Energy Storage Integrated

TCC expands its charging business in Europe Target of 5,000 to 10,000 charging stations by 2025

Atlante, under NHOA.TCC, which develops electric vehicle fast charging infrastructure, received a EUR 22.70 million sponsoring project from the Connecting Europe Facility Fund (CEF Fund) in September 2022. It is expected to install 215 electric vehicle fast charging stations, which use 100% green energy and are integrated with an energy storage function, in Italy, France, Spain, and Portugal.



ΝΗΩΑ





In order to control the operation in European market and accelerate the increase in charging stations, Atlante acquired the department of charging station establishment of Kilometer Low Cost, S.A., a Portuguese company, for EUR 4.50 million in December 2022, aiming to create the Group's largest fast charging network in South Europe.





4.3.6.8_Energy Solution - Supporting Enterprise to Obtain Green Energy



In November 2022, TCC Group entered the green energy trading market and officially inaugurated the energy resources in the market. "Energy Helper TCC Corporation Green Energy Trading As for the future plan regarding the green energy Platform." This platform incorporates diversified trading platform, the target for 2023 to 2025 of renewable energy sources and resources from each the energy supply matchmaking by the platform is expected to be nearly 175 MW, with estimated sales subsidiary of the Group, including energy generated of green energy of 54,500 MWh, 34,500MWh, and from wind, solar, geothermal, and ocean sources. 161,000MWh, respectively, and cumulative sales Through the integration of TCC's charging devices, green energy trading, and power trading resources, of 250,000 MWh by 2025. Energy Helper TCC Corponew energy business will come to birth, providing ration Trading Platform will continue to optimize the more all-round energy services. Currently, there processes for green energy procurement to provide are more than 200 members on the platform. The more convenient ordering methods for accessing platform provides online green energy counseling, green energy to customers with needs. Energy Helper which enables the companies with a demand for TCC Corporation has also proactively participated in the external relevant SMEs matchmaking events green energy to conduct self-assessment by using big data analysis. The access to the green energy since 2023. We hope that the precious green energy consultant has occurred nearly 1,200 times since can become a strong support for the implementation the launch. Furthermore, the green energy supply not of SMEs' sustainability development and the achieveonly incorporates the green energy sources of the ment of goals of RE100. Group but also discusses with offshore wind power

corporations, expecting better deployment of green

(4.4) Indicators and Objectives

4.4.1_Greenhouse Gas Emissions Indicators and Targets

TCC makes climate commitments under the most stringent scientific standards. With the 2050 net-zero target, the concrete carbon neutral target, and the 2025 Science Based Targets (SBT), TCC formulates all-round carbon reduction strategies to implement carbon reduction in cement business operations and products. In addition, TCC also expands its green energy business, providing various green energy solutions to national energy, cities, enterprises, electric vehicles consumers as a driving force for society as a whole towards energy transition. Therefore, TCC formulates

appropriate indicators in diversified strategic aspects and sets proactive targets. TCC continues to track the progress of the targets annually and review the results rigorously to manage climate-related risks and opportunities. For the GHG emissions target, the 2022 carbon emissions intensity of cementitious materials in Taiwan and Mainland China reduced by 5.4% and 5.6%, respectively, compared to 2016, steadily moving forward towards net-zero.

4.4.1.1_Climate Related Indicators and Targets

Indicators		Status of Achievement	Performance in 2022	Target by 2025	Target by 2030	Target by 2050	Matching with 6 climate actions	
GHG Reduction	Taiwan	Achievement rate 97%	0.803	0.758 (SBT -11%)	0.585(-31%)	Carbon Neutral	Low-carbon circulation	
tCO ₂ e/ton of cementitious material	Mainland China	V	0.690	0.651 (-11%)	0.585(-20%)	Concrete	onoulation	
	Taiwan & Mainland China (weighted average)		0.707	0.663	0.585			
Water Intensity Reduction	Taiwan	Achievement rate 99%	0.000293	0.000264	0.000240	0.000192	Natural Disaster	
Base year 2016 million liters/ metric ton of cementitious material	Mainland China	V	0.000308	0.000263	0.000245	0.000192	Adaptation	
Thermal Substitution	Taiwan		4%	35%	45%	50%	Low-carbon circulation	
Rate of Alternative Fuel	Mainland China		8%	35%	45%	50%		
Ratio of Alternative Raw	Taiwan		23%	28%	35%	40%	Low-carbon circulation	
Materials	Mainland China		25%	30%	40%	45%	CIICUIATION	
Cumulative Renewable Energy Installed Capacity	Taiwan & Mainland China (weighted average)		der constitution by the end of 2024)	500 MW under management	700 MW under management	1 GW under management	Development of New Energy Business	
Carbon Capture R&D Budget (since 2011 Unit NT\$)		V	Cumulative investment of NT\$165 million	Cumulative investment of NT\$1.3 billion	_	_	R&DInnovation	
Carbon capture (Ten thousand tons/year	r)		ure technology e-up verification er development	_	10	160	R&D Innovation	
Valid Data of Carbo Emissions Collected from Critical Tier-1	d		64.6%	_	90%	-	Supply Chain	

Note: V Achieved targets **A** New indicators

4.4.1.2_Greenhouse Gas Emissions

Absolute Gro	oss Greenhouse Gas Emissions (Unit: tCO2e)	2019	2020	2021	2022
Scope 1	Cement Plants Taiwan	4,266,390	4,411,086	4,797,296	4,312,390
	RMC Plants Taiwan	2,088	2,059	1,517	1,776
	Group Operation Headquarters Taiwan	142	140	132	146
	Subtotal Taiwan	4,268,620	4,413,285	4,798,945	4,314,312
	Cement Plants Mainland China	31,362,071	31,255,633	25,867,678	20,715,305
	Grinding Stations Mainland China	_	_	_	2,815
	Subtotal Mainland China	31,362,071	31,255,633	25,867,678	20,718,120
	Total Taiwan and Mainland China	35,630,691	35,668,918	30,666,623	25,032,432
Scope 2	Cement Plants Taiwan	223,096	202,312	212,407	210,273
	RMC Plants Taiwan	5,010	7,101	6,866	6,571
	Group Operation Headquarters Taiwan	1,240	1,199	1,119	1,636
	Subtotal Taiwan	229,346	210,612	220,392	218,480
	Cement Plants Mainland China	1,313,966	1,257,882	1,094,397	846,574
	Grinding Stations Mainland China	-	-	-	6,487
	Subtotal Mainland China	1,313,966	1,257,882	1,094,397	853,061
	Total Taiwan and Mainland China	1,543,312	1,468,494	1,314,789	1,071,541
Scope 1 & 2	Cement Plants Taiwan	4,489,486	4,613,398	5,009,703	4,522,663
	RMC Plants Taiwan	7,098	9,160	8,383	8,347
	Group Operation Headquarters Taiwan	1,382	1,339	1,251	1,782
	Subtotal Taiwan	4,497,966	4,623,897	5,019,337	4,532,792
	Cement Plants Mainland China	32,676,037	32,513,515	26,962,075	21,561,879
	Grinding Stations Mainland China	_	_	_	9,302
	Subtotal Mainland China	32,676,037	32,513,515	26,962,075	21,571,181
	Total Taiwan and Mainland China	37,174,003	37,137,412	31,981,412	26,103,973
Scope 3	Cement Plants Taiwan	21,083	22,427	28,761	16,709
	Group Operation	942	907	814	719
	Total Taiwan	22,025	23,334	29,575	17,428
Emissions In	tensity	2019	2020	2021	2022
Scope 1 & 2	Cement Plants Taiwan (tC02e/ metric ton of cementitious material)	0.814	0.813	0.806	0.803
	RMC Plants Taiwan (tC02e/m ² of concrete)	0.0015	0.0018	0.0016	0.0016
	Cement Plants Mainland China (tCO2e/ metric ton of cementitious material)	0.728	0.723	0.709	0.690

Note 1: The most significant Scope 3 emissions of cement plants inventored since 2018 are upstream transportation and uistrubution, and the upstream induced emissions and uovinated and experiment of purchased electricity of the Operation Headquarters. Note 2: The types of GHG emissions from Taiwan RMC Plants only include CO₂ emissions from gasoline, diesel (added in 2022), and electricity purchased. Note 3: Scope 2 emissions of Taiwan are calculated with reference to the 2021 electricity emissions coefficient of 0.509 kg CO₂e/kWh announced by the Bureau of Energy, Ministry of Economic Affairs; the electricity emissions coefficient of Mainland China adopts the latest data announced by the local government of the region where each plant operates.

Note 4: Circling stations in Mainland China were included into the calculation of GHG emissions from 2022; therefore, there is no data for the previous 3 years. Note 5: The Taiwan plants conducts third-party audits annually, and the Mainland China Plants cooperate with respective local governments in arranging third-party audits on a uniform basis. Note 6: Because the Low-Carbon R&D Center was added into the scope of inventory, the GHG emissions of the headquarters in Taiwan for 2022 increased compared to 2021.

Note 1: The most significant Scope 3 emissions of cement plants inventoried since 2018 are "upstream transportation and distribution," and the upstream indirect emissions and downstream leasing

49

4.4.2_Other Climate-related Key Indicators

	ergy use				Unit GJ
		2019	2020	2021	2022
Energy Used -	$Cement \ Plants \ \ Taiwan \ (including \ coals, \ diesel \ fuel, \ and \ gasoline)$	16,190,492	16,316,761	17,667,458	16,399,565
Directly	RMC Plants Taiwan (including diesel fuel and gasoline)	28,507	28,170	20,786	24,308
-	Group Operation Headquarters Taiwan (including diesel fuel, gasoline, and n	atural gas) 261	251	354	4,209 Not
-	Subtotal Taiwan	16,219,260	16,345,182	17,688,598	16,428,082
-	Cement Plants Mainland China (including coals, diesel fuel, and gasoline)	127,483,380	125,512,147	102,964,854	78,040,601
-	Grinding Stations Mainland China (including diesel fuel and gasoline)	1,651	1,519	1,583	836
-	Subtotal Mainland China	127,485,031	125,513,636	102,966,437	78,041,437
-	Total Taiwan and Mainland China	143,704,291	141,858,818	120,655,035	94,469,519
Energy	Cement Plants Taiwan (purchased electricity)	1,558,800	1,481,726	1,580,660	1,539,058
Used - Indirectly	RMC Plants Taiwan (purchased electricity)	33,696	50,219	48,636	46,474
	Group Operation Headquarters Taiwan (purchased electricity)	13,064	12,420	11,700	14,184
-	Subtotal Taiwan	1,605,560	1,544,365	1,640,996	1,599,716
-	Cement Plants Mainland China (purchased electricity)	9,756,450	9,303,773	8,179,002	5,763,730
-	Grinding Stations Mainland China (purchased electricity)	_	-	_	53,515
-	Subtotal Mainland China	9,756,450	9,303,773	8,179,002	5,817,245
-	Total Taiwan and Mainland China	11,362,010	10,848,138	9,819,998	7,416,961
Energy	Cement Plants Taiwan (waste heat to power)	361,206	428,486	497,725	388,047
Recovery - and	Cement Plants Mainland China (waste heat to power)	4,600,887	4,620,139	3,723,552	2,918,273
Recycling -	Total Taiwan and Mainland China	4,962,093	5,048,625	4,221,277	3,306,320
Fotal	Cement Plants Taiwan	18,110,498	18,226,973	19,745,843	18,326,670
-	RMC Plants Taiwan	62,203	78,389	69,422	70,782
-	Group Operation Headquarters Taiwan	13,325	12,671	12,054	18,393
-	Subtotal Taiwan	18,186,026	18,318,033	19,827,319	18,415,845
-	Cement Plants Mainland China	141,840,717	139,436,059	114,867,408	86,722,604
-	Grinding Stations Mainland China	1,651	1,519	1,583	54,351
-	Subtotal Mainland China	141,842,368	139,437,578	114,868,991	86,776,955
	Total Taiwan and Mainland China	160,028,394	157,755,581	134,696,310	105,192,800

Note 1: Cernent Plants in Taiwan began collecting gasoline data of company vehicles from 2022.
 Note 2: Electricity purchased by cernent plants in Taiwan includes electricity consumption of the mining system. However, the mining system belongs to the subsidiary Ho Sheng Mining Co., Ltd. and is not included in the scope of ISO 14064-1 GHG inventory.
 Note 3: Diesel for the direct energy use of the Operation Headquarters during 2019 to 2021 only includes the procurement of diesel purchased for emergency generators. However, diesel used in company vehicles for managers was included in 2022. As a result, the data increased significantly compared to the previous 3 years.
 Note 4: For the consumption of each type of energy use, please refer to the chapter on ESG Key Indicators in TCC's 2022 Sustainability Report.

4.4.2.2_Renewable energy use

Self-generated	Group Operation Headquarters Taiwan
and self-used	

Cement Plants | Taiwan

RMC Plants | Taiwan

Ho-Ping Power Company Note 1 | Taiwan

NHOA.TCC | Taiwan

Subtotal | Taiwan

Cement Plants | Mainland China

Total | Taiwan and Mainland China

Note 1: Ho-Ping Power Company and NHOA.TCC are subsidiaries of TCC. Note 2: Self-generated and self-used renewable energy had not been activated at Mainland China Plants for 2019 - 2021.

4.4.2.3_Energy Use Efficiency

		2019	2020	2021	2022
Energy Intensity	Cement Plants Taiwan (Unit GJ/metric ton of cementitious material)	3.219	3.137	3.097	3.186
	RMC Plants Taiwan (Unit GJ/m3 of concrete)	0.0128	0.0150	0.0124	0.0140
	Cement Plants Mainland China (Unit GJ/metric ton of cementitious material)	2.975	2.924	2.819	2.682

4.4.2.4_Energy Use Performance

		2019	2020	2021	2022
Waste heat to power	Equivalent percentage of annual electricity purchased Cement Plants Taiwan	-21%	-29%	-31%	-22%
	Improvement in waste heat to power performance Cement Plants Taiwan (2018 base year)	+35.41%	+60.64%	+86.60%	+45.48%
	Equivalent percentage of annual electricity purchased Cement Plants Mainland China	-38%	-39%	37%	37%
Renewable energy generated for self-consumption	Self-consumption ratio of renewable energy generated by itself increased Taiwan (2021 base year)	-	-	-	+10%
Energy conservation projects	Total energy saved Taiwan (Unit ten thousand kWh)	3,084	1,157	2,313	778

Note: Electricity-saving statistics from energy conserving initiatives cover the main promotion schemes with higher electricity savings.

4.4.2.5_Alternative raw fuel related ratios

		2019	2020	2021	2022
Percentage of use of alternative raw	Cement Plants Taiwan	19%	22%	24%	23%
materials	Cement Plants Mainland China	17%	22%	23%	25%
Thermal substitution rate of alternative fuel	Cement Plants Taiwan	0.01%	0.14%	0.91%	4%
rate of alternative fuel	Cement Plants Mainland China	0.05%	0.18%	1.25%	8%

Note: For the consumption of each type of resources, including alternative raw materials, adjuncts, fuel, and clinkers, please refer to the chapter on ESG Key Indicators in TCC's 2022 Sustainability Report.

Message from the Chairman 01 Comprehensive Commitment to Climate 02 TCC's Climate Chronicles 03 Speeding up Net-Zero Transformation 04 Task Force on Climate Related Financial Disclosures 05 Moving Toward Net-Zero Future 06 Appendix

			Unit kWh
2019	2020	2021	2022
46,275	48,371	50,114	45,000
-	30,987	68,940	63,136
-	-	47,044	192,705
_	12,300	134,041	397,719
_	_	_	3,059
46,275	91,658	300,139	701,619
_	_	_	889,310
46,275	91,658	300,139	1,590,929

1.4.2.6_Water	Resources Used			U	nit million lite
		2019	2020	2021	2022
	Cement Plants Taiwan (including groundwater and industrial water)	2,100.23	2,065.35	1,861.55	1,648.81
	RMC Plants Taiwan (including municipal water and groundwater)	402.56	580.90	589.56	638.34
Freshwater	Group Operation Headquarters Taiwan (including municipal water and groundwater)	17.28	14.96	12.69	13.60
	Cement Plants Mainland China (including municipal water, groundwater, industrial water, surface water of rivers, lake / reservoir, and rain)	17,754.20	18,107.02	14,109.44	9,635.54
	Grinding Stations Mainland China (including municipal water and industrial water)	68.59	62.68	75.67	46.46
Recycled water	Cement Plants Taiwan	23.22	93.48	102.43	112.81
from manufac- turing process	RMC Plants Taiwan	247.28	307.39	430.20	448.61
	Cement Plants Mainland China	14,926.16	15,510.87	11,773.31	9,609.60
Total	Cement Plants Taiwan	2,123.45	2,158.83	1,963.98	1,761.62
	RMC Plants Taiwan	649.84	888.29	1,019.76	1,086.95
	Group Operation	17.28	14.96	12.69	13.60
	Subtotal Taiwan	2,790.57	3,062.08	2,996.43	2,862.17
	Cement Plants Mainland China	32,680.35	33,617.88	25,882.75	19,245.15
	Grinding Stations Mainland China	68.59	62.68	75.67	46.45
	Subtotal Mainland China	32,748.94	33,680.56	25,958.42	19,291.60
	Total Taiwan and Mainland China	35,539.51	36,742.64	28,954.85	22,153.77

Note 1: Since the Hualien Plant did not operate in 2022, the scope of data disclosure for 2022 covers Suao Plant and Hoping Plant. Note 2: The amount of water used in Taiwan RMC Plants increased in 2022 compared to 2021, due to the additional scope.

Note 3: For the consumption of each type of water use, please refer to the chapter on ESG Key Indicators in TCC's 2022 Sustainability Report

4.4.2.7_Water Resources Use Efficiency

		2019	2020	2021	2022
Water usage	Cement Plants Taiwan (Unit million liters/metric ton of cementitious material)	0.000381	0.000364	0.000300	0.000293
intensity –	Cement Plants Mainland China (Unit million liters/metric ton of cementitious material)	0.000336	0.000333	0.000324	0.000308
Water conserving projects	Total water saved Taiwan (Unit m3)	_	_	246,841	36,957

4.4.2.8_Low Carbon Products

		2019	2020	2021	2022
Concrete Products	Percentage of green building material applications Taiwan	_	7%	11.2%	7%

Note: The percentage of green building material applications is defined as the percentage of TCC's sales of concrete products sold to customers for green building applications to the total concrete revenue

4.4.2.9 Carbon Reduction Targets for Each Plant Linked to the Remuneration and Reward System

TCC implements a carbon reduction performance system, connecting the results of carbon reduction with the annual performance review, remuneration, and reward, to strengthen motivation and effectiveness of mid and long-term targets and climate-related indicator performance tracking. TCC sets carbon reduction targets for cement plants in Taiwan and Mainland China annually since 2019. Mainland China Plants also set KPIs when the finance department determines the budget, including the consumption intensity of electricity and coal during production process. The improvement targets are then distributed according to the characteristics of cement plants. TCC reviews the progress through the AI carbon reduction management platform. The platform demonstrates daily real-time data and the status of achievement, including the emission intensity, the progress of carbon reduction construction, and the status of alternative raw materials and fuel use. The performance tracking of each plant is reviewed at the biweekly SBT Meeting. TCC promotes the low-carbon transformation with an all-employees accountability mechanism, connecting the performance on carbon reduction at each plant to the bonuses of senior officers and staff. At the end of each quarter and the year, quarterly bonuses and annual performance bonuses are calculated, taking each plant's EPS and the achievement ratio of carbon reduction target into account. TCC implemented a trial internal carbon pricing



mechanism for the Group's cement plants on a pilot basis from July 2022, allocating an emission quota each plant based on its production capacity. Each plant raises its trading demand for the emission quota through the platform. The platform conducts the price matchmaking. The status of internal carbon trading is planning to settle with the price of the Guangdong Carbon Emissions Trading Scheme at the end of the year and linked with the variable remuneration and reward. In 2023, TCC will continue to optimize the promotion of the internal carbon trading mechanism and the establishment of a relevant indicator review system. TCC links the binding of the quota trading among each plant and the plant's performance with the remuneration and reward of all employees of that plant as a driving force for internal mutual carbon reduction to promote the Group's net-zero roadmap at full speed.





5 Move Toward Net-Zero Future

Protect Life Live with it Forever

The Earth is the source of all life, blowing winds, growing trees, looking up to the stars, and listening to the songs of birds. It carries forward the memories, the reproduction, and the future of life for generations. It is the vision that human beings shall protect to let seasons come and leave as normal, and all life live in harmony and prosperity. As a bridge between the development of human beings and Nature, TCC shall take the responsibility to maintain the balance and mutual benefit between the forces of the two. We will continue to assess critical climate-related risks and opportunities in depth, strengthen the linkage between carbon reduction strategies and issues of risks and opportunities, and grasp the strategic arrangement that can mitigate the potential financial impacts to improve the precision of climate risk management.

From extreme climate, environmental catastrophe, species extinction, to the health of human beings and social justice, climate change may have impacts on the environment, humanity, and culture, urging the cooperation of all mankind to find a solution. The net-zero transformation is TCC's commitment to the Earth. With the techniques and resources of its business, TCC invests in three core businesses: low-carbon building materials, resource recycling, and green energy. TCC's actions range from low-carbon production with zero waste in the cement industry, the circular economy of alternative raw material and fuel, the development of low-carbon building materials, to the assistance in the disposal of city waste, the improvement of resource recycling and reuse. Furthermore, TCC also establishes a diversified industry chain of new energy that provides services of energy creation, storage, transmission, supply, and solution and integrates all possibilities of energy transformation. TCC proactively implements a brand new lifestyle of low carbon and new energy to construct the future coexistence of the humanity, culture, and the environment.

On this occasion, there are still abnormal weather events going on all over the world. The time pressure for solving the climate issue has become more and more intense. In the face of an unknown and uncertain future world, there is still hope. TCC will do its best to resolve the conflicts among human beings, industries, and the environment, expecting to share the responsibility together with the industry in creating a solution that possesses climate resilience, resource recycling, and the ability to coexist with natural ecosystems. Serving for life, this is the most important guard that we can give to our next generation.


Appendix

(I.) Reference Sources

- 01. Global Risks Report 2022 (WEF, 2022)
- 02. Global Risks Report 2023 (WEF, 2023)
- 03. Climate Change 2021: The Physical Science Basis. Contribution of Working Group I to the Sixth Assessment Report of the Intergovernmental Panel on Climate Change (IPCC, 2021)
- 04. Value Change in the Value Chain: BEST-PRACTICES IN SCOPE3 GREENHOUSEGAS MANAGEMENT Version 3 (SBT, 2018)
- 05. Product carbon footprint information website Investor action on biodiversity (PRI, 2020)

(II.) TCC Sustainability and Climate Related Policies, Reports and Publications

- 01. TCC ESG Report 2022
- 02. TCC Annual Report 2022
- 03. TCC Corporate Sustainable Development Committee Organizational Procedures
- 04. TCC Risk Management Executive Committee Organizational Procedures
- 05. TCC Risk Management Policy and Principles



(III.)TCFD Disclosure Comparison Table

1_General Industry Indicators

Aspects	тс	FD disclosure items	Corre	esponding section of this report	Page			
Governance	0	Describes the risks and opportunities associated with the Board's	4.1.1	Governance and Management's Structure and Responsibility	10-11			
		oversight of climate-related matters	4.1.2	Result of Oversight on Climate-Related Issue	12-14			
	0	Describes the role of management in assessing and managing	4.1.1	Governance and Management's Structure and Responsibility	10-11			
		climate-related risks and opportunities	4.1.2	Result of Oversight on Climate-Related Issue	12-14			
Strategies	0	Describes the short-, mid-, and long-term climate related risks and opportunities identified by the organization	4.2.1	Climate Risk Identification and Assessment	15-17			
	0	Describes the climate related risks and opportunities that have a	3	Speeding up Net-Zero Transformation	7-9			
		significant or material impact on the organization's business, strategy and financial planning, and clearly discloses the actual	4.2	Risks and Opportunities	15-24			
					financial impact on the organization and information on the organization's low carbon economic transformation plan	4.3	Climate Action	25-46
	C	Describes the organization's strategic resilience, taking into account	4.2.2	Climate Scenario Analysis	18-24			
		different scenarios of climate change, including scenarios of 2°C or lower	4.3.2	Natural Disaster Adaptation	28-31			
Risk Management	0	Describes the organization's process for identifying and assessing climate-related risks	4.2.1	Climate Risks and Opportunities Identification and Assessment	15-17			
	0	Describes the organization's process for managing climate-related risks	4.2.1	Climate Risks and Opportunities Identification and Assessment	15-17			
	C	Describes how the organization's processes for identifying, assessing, and managing climate related risks are integrated into overall risk management program	4.2.1	Climate Risks and Opportunities Identification and Assessment	15-17			
Indicators	0	Discloses the metrics used by the organization to assess climate	4.4.1	Greenhouse Gas Emissions Indicators and Targets	48-49			
and Objectives		related risks and opportunities in accordance with the strategy and risk management process	4.4.2	Other Climate-related Key Indicators	50-52			
	0	Discloses Scope I, II, III emissions quantities and related risks (if applicable)	4.4.1	Greenhouse Gas Emissions Indicators and Targets	49			
	C	Describes the organization's goal for managing climate-related risks and opportunities and the performance of that goal, adding disclosure of milestones (if the organization has a mid- to long-term goal)	4.4.1	Greenhouse Gas Emissions Indicators and Targets	48			

2_Additional Disclosures for the Construction Materials Industry

Aspects	TCFD disclosure items	Corresponding section of this report	Page
Strategies	lncorporates climate risks and opportunities into existing strategic	4.1.2 Result of Oversight on Climate-Related Issue	12-14
	decision-making considerations, including planning for climate change mitigation and adaptation targets	4.2.1 Climate Risks and Opportunities Identification and Assessment	15-17
	change mitigation and douptation targets	4.3 Climate Action	25-46
	Organizations with more than US\$1 billion in annual revenue need to implement more complete climate related scenarios	4.2.2 Climate Scenario Analysis	18-24
Indicators and Objectives	Disclosure of relevant key indicators, including energy, water and land use, etc.	4.4.2 Other Climate-related Key Indicators	50-52

3_Cross-Industry Climate-Related Indicators

Indicators	Contents	Page
Greenhouse gas emissions		49
Transformation Risk	Thermal substitution rate of alternative fuel	48
	Ratio of alternative raw materials	51
	Renewable energy used	51
	Energy Use Efficiency	51
	Energy conserving projects - total electricity saved	51
	Valid Data of Carbon Emissions Collected from Critical Tier-1 Suppliers	51
Physical Risk	Water Intensity Reduction	48
	Water Resources Used	52
	Water Resources Use Efficiency	52
Climate-related Opportunities	Cumulative renewable energy installed capacity	48
	Percentage of green building material applications	52
Capital Arrangement	Low-carbon circulation	26
	Natural Disaster Adaptation	29
	Supply Chain Mutual Benefit	32
	Low Carbon Products	34
	R&D Innovation	36
	Development of New Energy Business	39
Internal Carbon Price		28
Remuneration and Reward		14

Human Resources Department | Rita Hsu, Yiling Guo Engineering Affairs Department | Ewen Chiu, Lance Chang, Fu-Yi Chen Research & Development Department | Gibbs Chang, Chia-En Tsai Finance Department | Jimmy Tseng, Andrew Huang Sales Department | Ke-Hung Chen, Chien-Peng Liao Office of Responsibility and Sustainability | Katrina Chen, Karen Jiang, Ping-Han Wu Procurement Department | Grace Chen E-One Moli Energy Corporation | Emma Dong Board Secretariat | Jessie Cheng TCC Green Energy Corporation | Ken Wang NHΩA. TCC | Tina Wang

Editorial Team

bsi



Conformity Statement

Climate related Financial Disclosure

This is to conform that

Taiwan Cement Corporation No. 113, Sec. 2, Zhongshan N. Rd. Zhongshan Dist. Taipei City 104414 Taiwan

台灣水泥股份有限公司 臺灣 台北市 中山區 中山北路2段113號 104414

Holds Statement Number

CFD 792268

As a result of carrying out conformity check process based on TCFD requirement, BSI declares that: Taiwan Cement Corporation follows the Recommendations of the Task Force on Climate-related Financial Disclosures (TCFD) with Supplemental Guidance for the Non-Financial Groups to disclose climate-related financial information which is clear, comparable and consistent against its organizational risks and opportunities as well as its financial impacts. The disclosure covers the four core elements of the TCFD and is prepared based on the seven guiding principles for effective disclosures. The maturity model for the Climate-related Financial Disclosures with Supplemental Guidance for the Non-Financial Groups is Level 5+: Excellence grade.

涵蓋非金融產業補充指引之氣候相關的財務揭露的成熟度模型為[第五級 Plus: 優秀] 等級.

For and on behalf of BSI

Managing Director BSI Taiwan, Peter Pu

Latest issue: 2023-08-28

Expiry date: 2024-08-27

Page 1 of 2 ...making excellence a habit."

The British Standards Institution is independent to the above named client and has no financial interest in the above named client. This Conformity Statement has Ine prouse standards institution is independent to the above named client and has no financial interest in the above named client. This Conformity Statement has been prepared for the above named client only for the purposes of verifying its statements relating to its climate related financial disclosures more particularly described in the scope. It was not prepared for any other purpose. The British Standards institution will not, in providing this Conformity Statement has accept or assume responsibility (legal or otherwise) or accept liability for or in connection with any other purpose for which it may be used or to any person by whom the Conformity Statement has may arise by virtue of this Conformity Statement or matters relating to it should be addressed to the above name client only. Taiwan Headquarters: 2nd Floor, No. 37, Ji-Hu Rd., Nei-Hu Dist., Taipei 114700, Taiwan, R.O.C. BSI Taiwan is a subsidiary of British Standards Institution

Statement number: CFD 792268

Con	
The	
Discl	
Fina	
涵蓋	
模型	

Latest issue: 2023-08-28

Expiry date: 2024-08-27

The British Standards Institution is independent to the above named client and has no financial interest in the above named client. This Conformity Statement has The british Statuards Institution is independent to the above named client and has no innarial interest in the above named client. This Conformity Statement has been prepared for the above named client only for the purposes of verifying its statements relating to its climate related financial disclosures more particularly described in the scope. It was not prepared for any other purpose. The British Standards institution will not, in providing this Conformity Statement, accept or assume responsibility (legal or otherwise) or accept liability for or in connection with any other purpose for which it may be used or to any person by whom the Conformity Statement may be read. Any queries that may arise by virtue of this Conformity Statement or matters relating to it should be addressed to the above name client only. Taiwan Headquarters: 2nd Floor, No. 37, Ji-Hu Rd., Nei-Hu Dist., Taipei 114700, Taiwan, R.O.C. BSI Taiwan is a subsidiary of British Standards Institution

formity Check Overall Result:

maturity model for the Climate-related Financial closures with Supplemental Guidance for the Nonancial Groups is Level 5+: Excellence grade .

非金融產業補充指引之氣候相關的財務揭露的成熟度 為**[第五級 Plus:優秀]**等級。

Page 2 of 2